Experiences with Using a COMMERCIAL HANDHELD AMATEUR RADIO

AWESOME or IRKSOME?

COMMERCIAL HANDHELD

WHY DO THIS? WHAT TO GET? HOW TO USE? WHAT RESULTS?

BURNING MAN 2019

VOLUNTEERED WITH THE ART DEPARTMENT


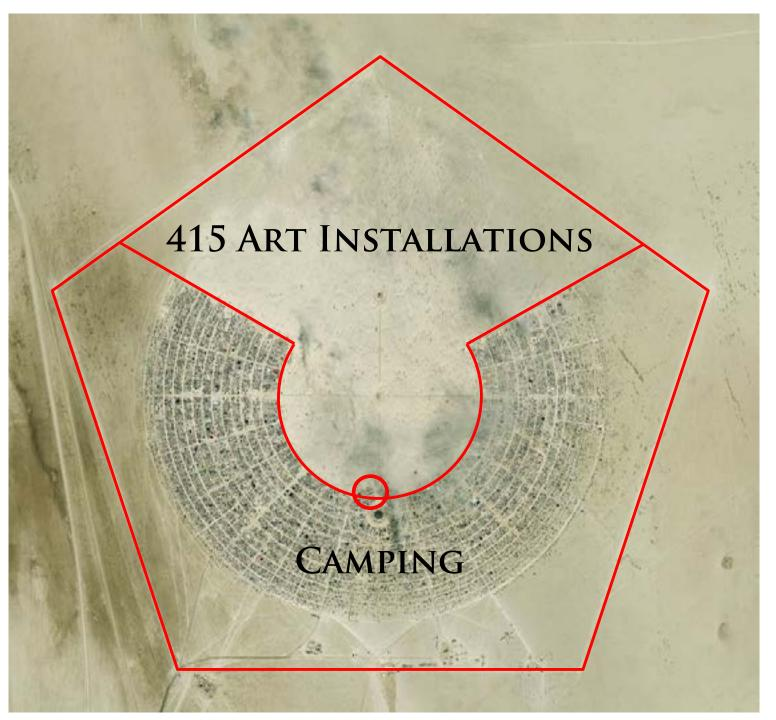


Photo by DigitalGlobe



THE ARTERY VOLUNTEERS








Photo by DigitalGlobe




Photo by Kerry Veenstra


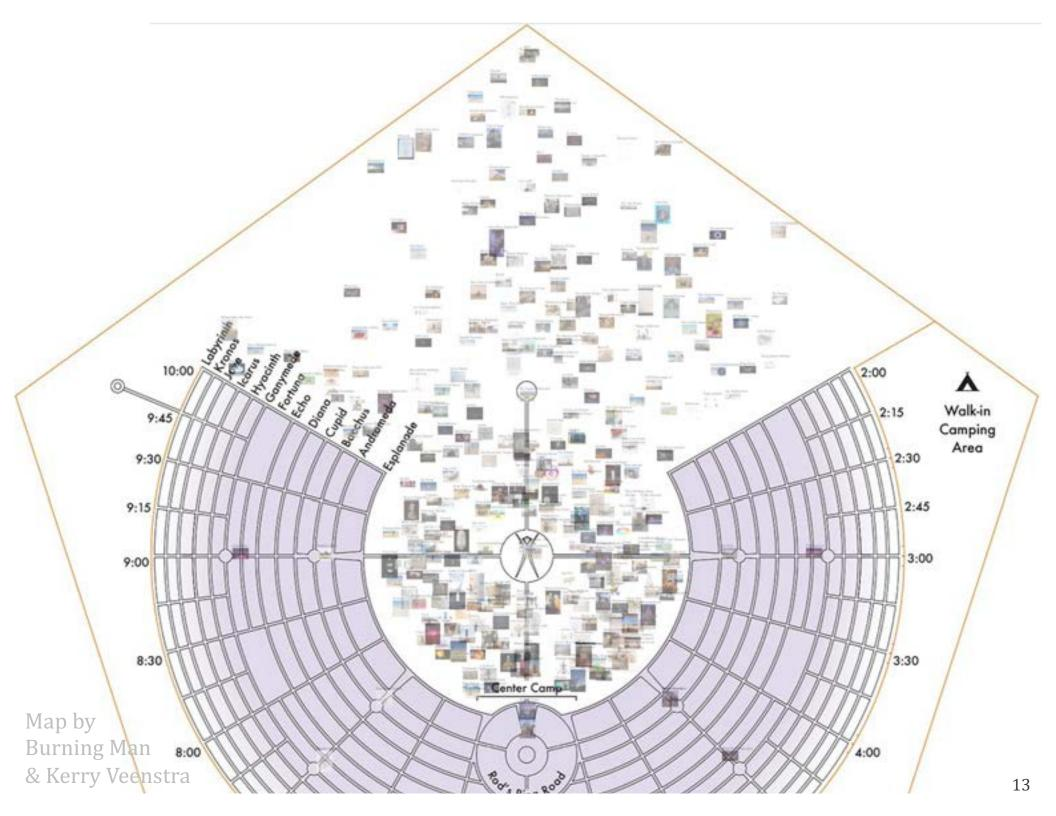


Photo by Kerry Veenstra



Photo by DigitalGlobe



BURNING MAN 2019

VOLUNTEERED WITH THE ART DEPARTMENT

and was issued a

MOTOROLA XPR 7550

BURNING MAN 2019

VOLUNTEERED WITH THE ART DEPARTMENT

and was issued a

MOTOROLA XPR 7550E






Photos by radiodepot.com and motorolasolutions.com





THE XPR 7550E WAS EXCELLENT ROBUST BUILD QUALITY FANTASTIC AUDIO QUALITY RIDICULOUSLY LONG BATTERY LIFE

THE XPR 7550E WAS EXCELLENT ROBUST BUILD QUALITY FANTASTIC AUDIO QUALITY RIDICULOUSLY LONG BATTERY LIFE



THE XPR 7550E WAS EXCELLENT ROBUST BUILD QUALITY
FANTASTIC AUDIO QUALITY
RIDICULOUSLY LONG BATTERY LIFE

THE XPR 7550E WAS EXCELLENT ROBUST BUILD QUALITY FANTASTIC AUDIO QUALITY RIDICULOUSLY LONG BATTERY LIFE

Estimated battery life (Digital/Analog)

Digital/Analog Battery Life, High Capacity 2250 mAh Battery:

XPR 7550e VHF: 22.0/16.5 hours

XPR 7550e UHF: 21.0/16.0 hours

XPR 7580e 800/900: 21.0/17.5 hours

XPR 7350e VHF: 22.0/16.5 hours

XPR 7350e UHF: 21.0/16.0 hours

XPR 7380e 800/900: 22.0/16.5 hours

5/5/90 profile

 $5\% \rightarrow 1$ hour TX

 $5\% \rightarrow 1$ hour RX

 $90\% \rightarrow 19$ hours standby

Digital /Analog Battery Life, Low Voltage 3000 mAh Battery:

XPR 7550e VHF: 29.0/22.0 hours

XPR 7550e UHF: 28.0/21.5 hours

XPR 7580e 800/900: 28.0/23.0 hours

XPR 7350e VHF: 29.0/22.0 hours

XPR 7350e UHF: 28.0/21.5 hours

XPR 7380e 800/900: 28.0/23.0 hours

Estimated battery life (Digital/Analog)

Digital/Analog Battery Life, High Capacity 2250 mAh Battery:

XPR 7550e VHF: 22.0/16.5 hours

XPR 7550e UHF: 21.0 16.0 hours

XPR 7580e 800/900: 21.0/17.5 hours

XPR 7350e VHF: 22.0/16.5 hours

XPR 7350e UHF: 21.0/16.0 hours

XPR 7380e 800/900: 22.0/16.5 hours

5/5/90 profile

48 minutes TX

48 minutes RX

14 hours 24 minutes standby

Digital /Analog Battery Life, Low Voltage 3000 mAh Battery:

XPR 7550e VHF: 29.0/22.0 hours

XPR 7550e UHF: 28.0/21.5 hours

XPR 7580e 800/900: 28.0/23.0 hours

XPR 7350e VHF: 29.0/22.0 hours

XPR 7350e UHF: 28.0/21.5 hours

XPR 7380e 800/900: 28.0/23.0 hours

THE XPR 7550E WAS EXCELLENT ROBUST BUILD QUALITY FANTASTIC AUDIO QUALITY RIDICULOUSLY LONG BATTERY LIFE

THE XPR 7550E WAS EXCELLENT ROBUST BUILD QUALITY FANTASTIC AUDIO QUALITY RIDICULOUSLY LONG BATTERY LIFE

Can Get with a Ham Radio

"LARGER" BATTERY



\$25.94 √prime FREE Same-Day & FREE Returns * FREE delivery: Today Order within 3 hrs and 9 mins Details O Deliver to Kerry - Concord 94518 In Stock. Qty: 3 V Add to Cart **Buy Now**

Photo by amazon.com

THE XPR 7550E WAS EXCELLENT ROBUST BUILD QUALITY FANTASTIC AUDIO QUALITY RIDICULOUSLY LONG BATTERY LIFE

Only with a Commercial Radio

COMMERCIAL HANDHELD

WHY DO THIS? WHAT TO GET? HOW TO USE? WHAT RESULTS?

MOTOROLA XPR 7550E





AUDIO QUALITY RECEIVER SENSITIVITY

MOTOROLA XPR 7550





AUDIO QUALITY RECEIVER SENSITIVITY

MOTOROLA XPR 6550



AUDIO QUALITY RECEIVER SENSITIVITY

https://www.youtube.com/watch?v=yyfLcQt6jlI


MOTOROLA XPR 7550E



RF CONNECTORS



RF CONNECTORS



SMA TO BNC ADAPTER FOR 6550 & 7550 NOT 7550E



MOTOROLA XPR 7550E



MOTOROLA XPR 7550



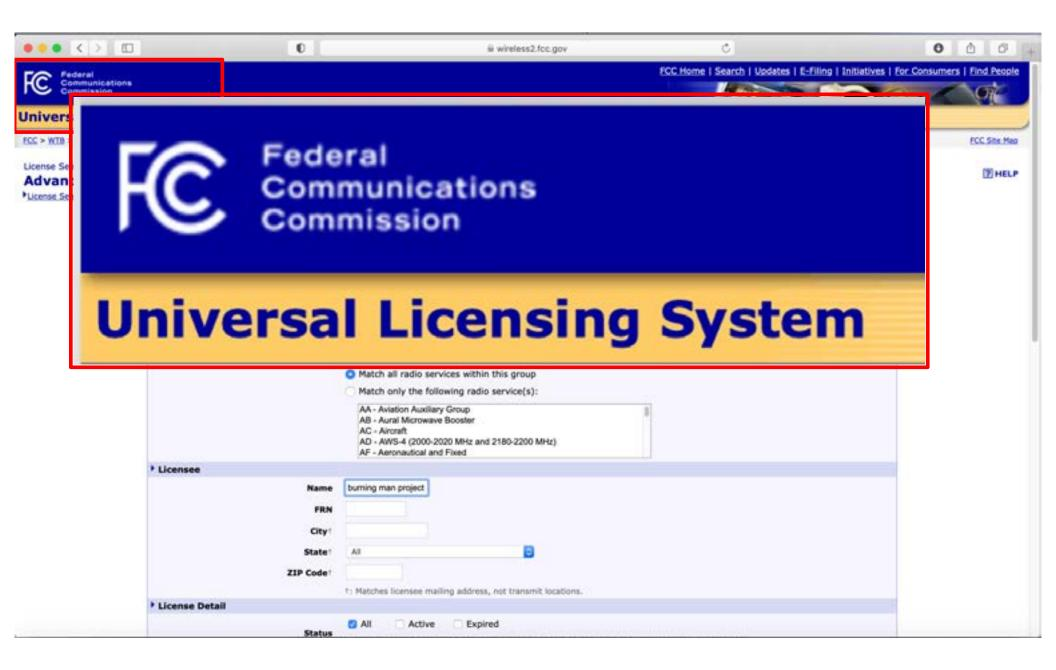
MOTOROLA XPR 6550

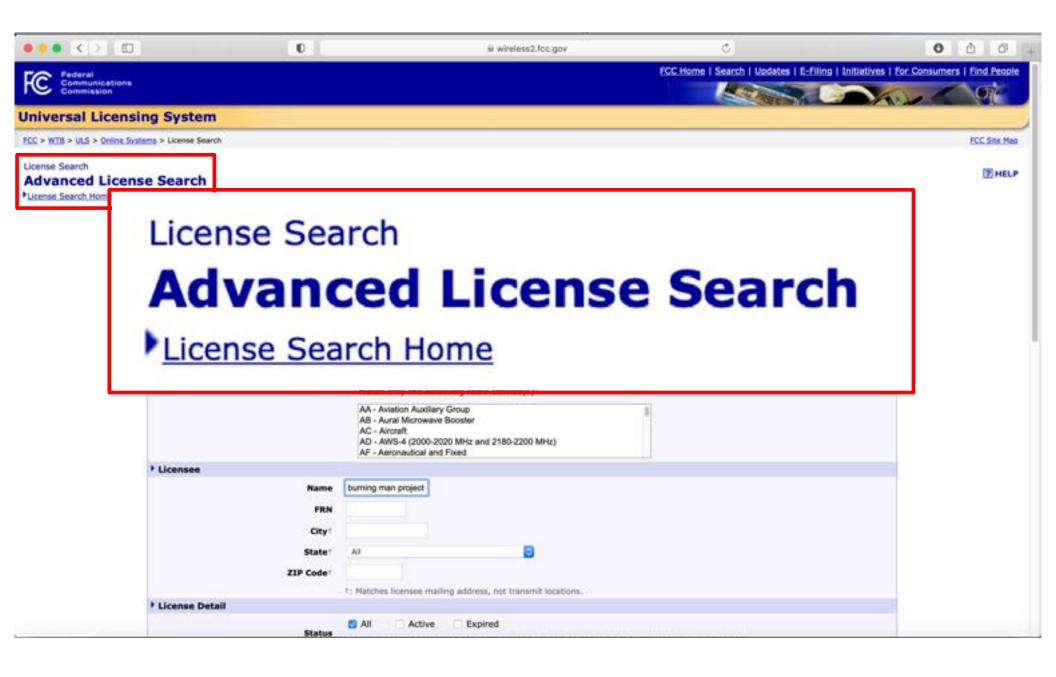


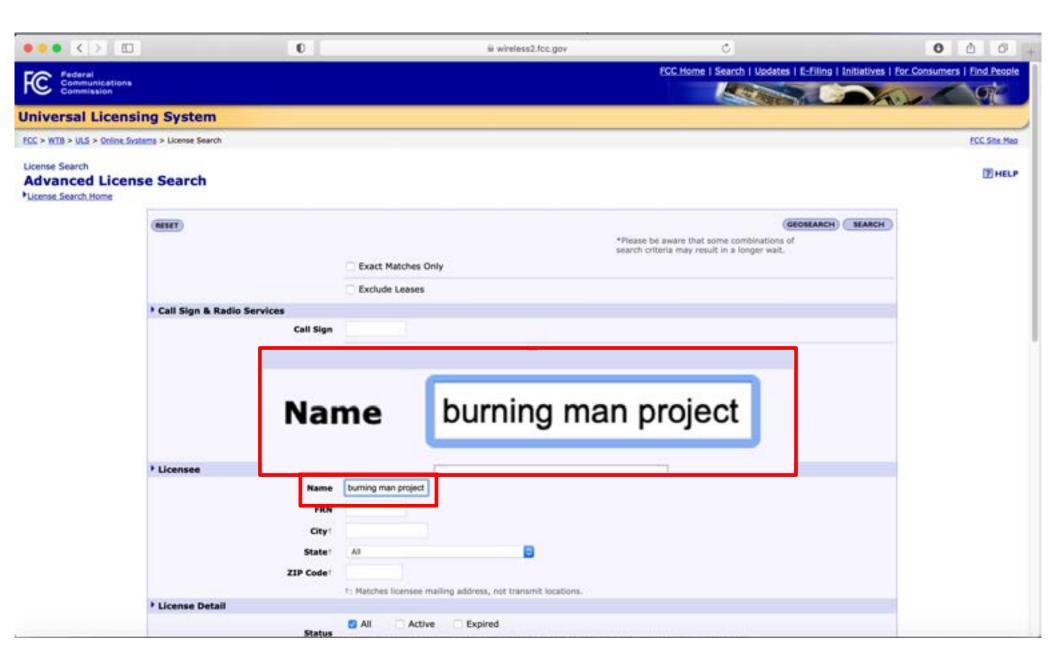
MOTOROLA XPR 7550E

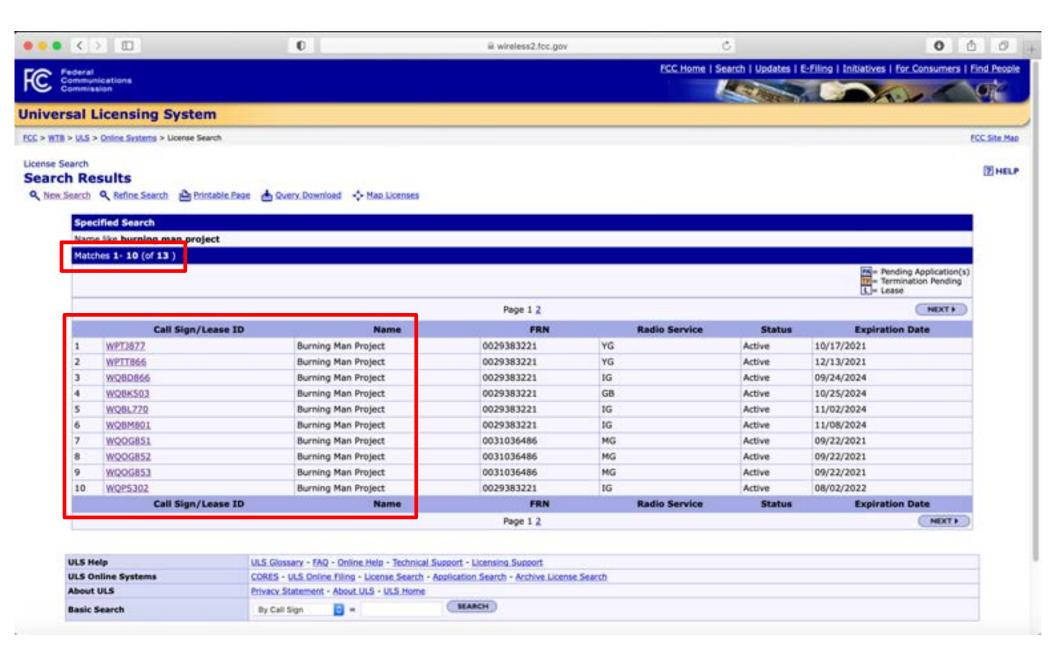
MOTOROLA XPR 7550E

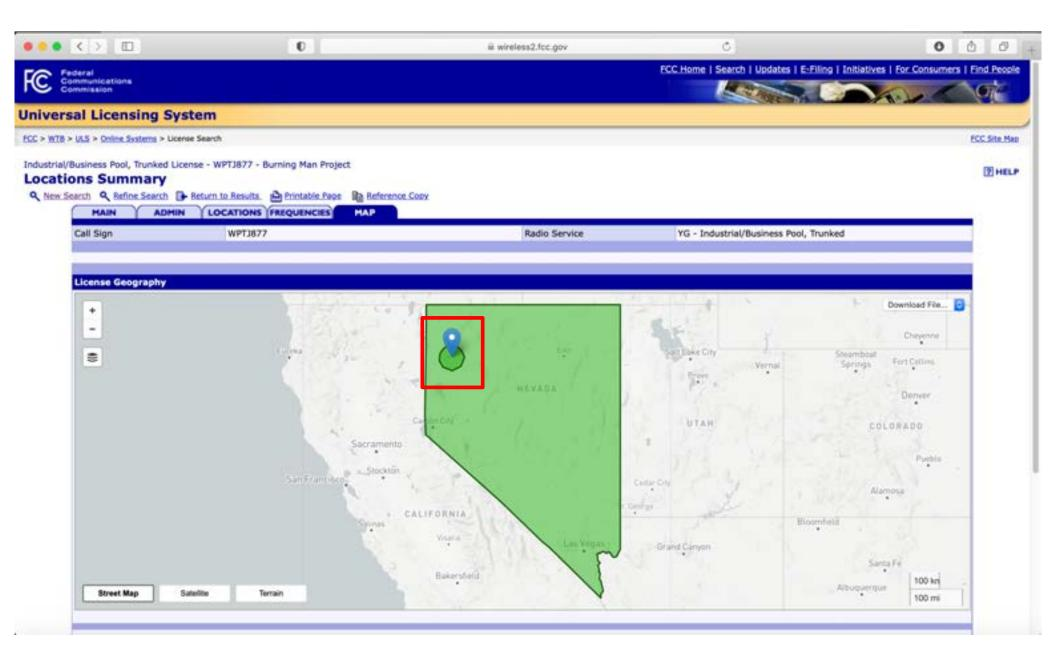
VHF OR UHF (NOT BOTH)

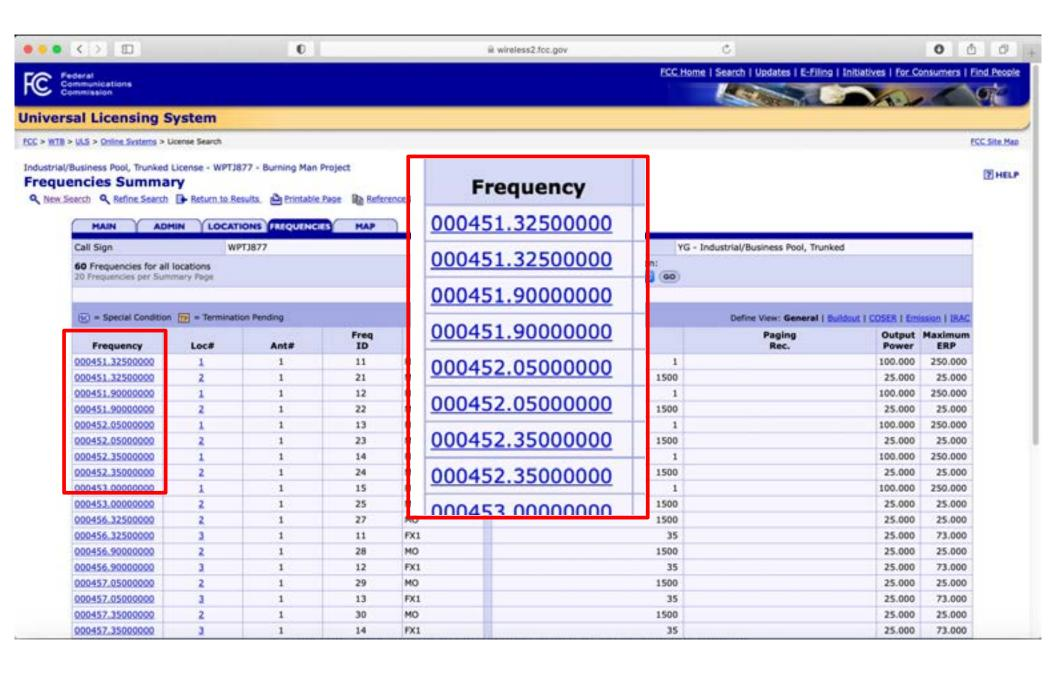












APX™ 8000XE ALL-BAND PORTABLE RADIO


Unlimited Mobility. Extreme Performance.



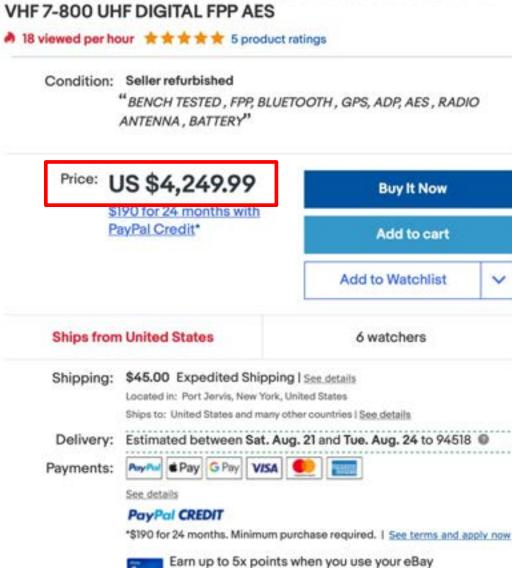
Working together with firefighters around the world, we designed the APX™ XE Series; a complete portfolio of ergonomically advanced, ultra-rugged radios and accessories that is safe, easy and efficient to use.

Firefighters said they wanted equivalent extreme features as the APX XE Series including a larger display, exaggerated control knobs and the capability to communicate with surrounding municipalities within an all-band radio solution. The APX 8000XE brings together not only these requirements, but also the integration of WiFi for programming flexibility.

The APX 8000XE is redefining mission critical communications by delivering an ultra-durable radio that combines unlimited interoperability, loud audio and secure WiFi connectivity. With a dedicated channel knob and ability to withstand 500°F (260°C) heat exposure, the APX XE500 Remote Speaker Microphone is the perfect companion to the APX 8000XE. When combined, the APX 8000XE All-Band Portable Radio and XE500 Remote Speaker Microphone create the ultimate mission critical solution designed for safety personnel in extreme environments.



TESTED MOTOROLA APX APX8000XE P25 TDMA RADIO FPP VHF 7-800 UHF DIGITAL FPP AES



Mastercard®. Learn more

Returns:

Seller does not accept returns | See details

51

MOTOROLA XPR 7550E

VHF OR UHF (NOT BOTH)

→VHF-AAH56JDN9?A1AN UHF-AAH56RDN9?A1AN

Wi-Fi, GPS, Bluetooth

PROGRAMMING CABLE PMKN4012B

PROGRAMMING CABLE PMKN4012B

MOTOROLA \$99.99

PROGRAMMING CABLE PMKN4012B

MOTOROLA \$99.99
or

BLUEMAX49ERS \$27.95



PROGRAMMING SOFTWARE

MOTOTRBO CPS Version R16.0 (Build 828)

MOTOTRBO CPS 2.0 VERSION R2.26.203.0

PROGRAMMING SOFTWARE

MOTOTRBO CPS HKVN4362A

PROGRAMMING SOFTWARE

MOTOTRBO CPS HKVN4362A

3-YEAR LICENSE \$169



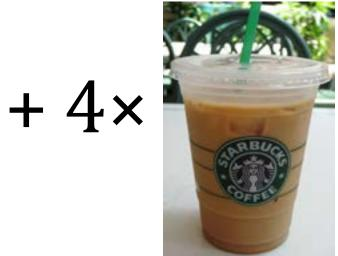
Compare

Yaesu FT-60R 144/430 MHz Dual-Band HTs

★★★★★ (33) \$154.95

Free Shipping

Photos by amazon.com starbucks.com



WIDEBAND ENTITLEMENT ID ALLOWS 25 KHZ BANDWIDTH

HKVN4046A

WIDEBAND ENTITLEMENT ID ALLOWS 25 KHZ BANDWIDTH

HKVN4046A

\$0

NARROWBANDING MANDATE TRAINING (FOR WIDEBANDING ENTITLEMENT LICENSE)

```
Completed October 14, 2019
PRD0001
MOL -> Resource Center -> Product Information -> Narrowbanding
Objectives
1 Spectrum efficiency
  150-174 and 420-470 migrate to 12.5 kHz by Jan 1, 2013.
  exception for 470-512 MHz
  exception part 97 amateur radio
Z ASTRO/PCR
  default to 12.5 kHz
  CPS will require some method to enable 25 kHz Personnel must complete this course.
3 Getting 25 kHz tools
  Step 1 complete class
  Step 2 Enablement or get authorization
  Step 3 Order
  XPR radios need to be enabled through a CPS option
  PCR Part # to order:
    HKVN4046A: License for CPS, MotoTRBO XPR series
    HKVN4182A: License for CPS, CP200
4 Next steps
  Download and save class certificate (may be required during ordering)
Expect about 3 days until able to order part numbers. 5 responsibility to follow rules
```

NARROWBANDING MANDATE TRAINING (FOR WIDEBANDING ENTITLEMENT LICENSE)

```
Completed October 14, 2019
PRD0001
MOL -> Resource Center -> Product Information -> Narrowbanding
Objectives
1 Spectrum efficiency
  150-174 and 420-470 migrate to 12.5 kHz by Jan 1, 2013.
  exception for 470-512 MHz
  exception part 97 amateur radio
2 ASTRO/PCR
  default to 12.5 kHz
  CPS will require some method to enable 25 kHz
Personnel must complete this course.

3 Getting 25 kHz tools
  Step 1 complete class
  Step 2 Enablement or get authorization
  Step 3 Order
  XPR radios need to be enabled through a CPS option
  PCR Part # to order:
    HKVN4046A: License for CPS, MotoTRBO XPR series
    HKVN4182A: License for CPS, CP200
4 Next steps
  Download and save class certificate (may be required during ordering)
Expect about 3 days until able to order part numbers. 5 responsibility to follow rules
```

NARROWBANDING MANDATE TRAINING (FOR WIDEBANDING ENTITLEMENT LICENSE)

```
Completed October 14, 2019
PRD0001
MOL -> Resource Center -> Product Information -> Narrowbanding
Objectives
1 Spectrum efficiency
  150-174 and 420-470 migrate to 12.5 kHz by Jan 1, 2013.
  exception for 470-512 MHz
  exception part 97 amateur radio
2 ASTRO/PCR
  default to 12.5 kHz
  CPS will require some method to enable 25 kHz Personnel must complete this course.
3 Getting 25 kHz tools
  Step 1 complete class
  Step 2 Enablement or get authorization
  Step 3 Order
  XPR radios need to be enabled through a CPS option
  PCR Part # to order:
    HKVN4046A: License for CPS, MotoTRBO XPR series
4 Next steps
  Download and save class certificate (may be required during ordering)
  Expect about 3 days until able to order part numbers.
5 responsibility to follow rules
```



Certificate of Completion

Kerry Veenstra

has successfully completed

PRD0001

FCC NARROWBANDING MANDATE TRAINING

Company: Kerry Veenstra Completion Date: 14-Oct-2019

2019-10-03 Thursday	6:50 pm	Case Number (for getting site access). Received email with questionnaire.
2019-10-03 Thursday	7:08 pm	Sent email with answers to questionnaire
2019-10-03 Thursday	7:08 pm	Received email confirmation of submission
2019-10-07 Monday	9:47 am	Received email of MOL account activation. Account number .
		Need to wait 24 hours before accepting software license agreement.
2019-10-08 Tuesday	11:19 am	Submitting my acceptance of the software
		license agreement generated an error. Called and confirmed that there is a record
		of my acceptance. Told that I should expect
2019-10-14 Monday	7:44 am	an email confirmation by Friday. Case Number (for licensing for the
2019-10-14 Monday	7.44 alli	account).
		Need Narrowbanding Mandate Training PRD0001.
		learning.motorola-solutions.com
		Order number
2019-10-14 Monday	1:56 pm	
		your license agreement. You should be able to order software now.
2019-10-14 Monday	9:53 pm	
LUID-IU-IT Monday	J.JJ Pill	Calliot Seal Cil Tol Sol twale.

QUESTIONNAIRE

- 1. Do you have an established account number with Motorola Solutions? If so, what is that number?
- 2. If for business use, please provide your organization's legal name (no abbreviations)? NOTE: If not for business use your name will be used as the account name.
- 3. Are you purchasing Software?
- 4. Are you a State or Local Government entity?
- 5. Are you a Not-for-Profit entity?
- 6. Do you work for or contract for the US Federal Government?
- 7. What is your organization's Shipping Address for online orders? (must be a physical address)
- 8. What is your organization's Billing Address?
- 9. Briefly describe what you are looking to acquire from Motorola Online?

QUESTIONNAIRE

- 1. Do you have an established account number with Motorola Solutions? If so, what is that number?
- 2. If for business use, please provide your organization's legal name (no abbreviations)? NOTE: If not for business use your name will be used as the account name.
- 3. Are you purchasing Software?
- 4. Are you a State or Local Government entity?
- 5. Are you a Not-for-Profit entity?
- 6. Do you work for or contract for the US Federal Government?
- Motorola CPS License and Download
- Activation key for 20/25kHz Channel Bandwidth feature
- XPR7550e Accessories
 - 9. Briefly describe what you are looking to acquire from Motorola Online?

2019-10-03	Thursday	6:50 pm	Case Number (for getting site access). Received email with questionnaire.
2019-10-03		7:08 pm	Sent email with answers to questionnaire
2019-10-03	Thursday	7:08 pm	Received email confirmation of submission
2019-10-07	Monday	9:47 am	Account number .
			Need to wait 24 hours before accepting
-25-0-4020-004-004-0-004-0	28		software license agreement.
2019-10-08	Tuesday	11:19 am	Submitting my acceptance of the software
	De territoria de made 📆 () .		license agreement generated an error. Called
			and confirmed that there is a record
			of my acceptance. Told that I should expect
			an email confirmation by Friday.
2019-10-14	Monday	7:44 am	
2013-10-14	Moriday	7.44 all	account).
			Need Narrowbanding Mandate Training PRD0001.
			learning.motorola-solutions.com
2010 10 11			Order number
2019-10-14	Monday	1:56 pm	
			your license agreement. You should be able
			to order software now.
2019-10-14	Monday	9:53 pm	Cannot search for software.

2019-10-03 Thursday 7:08 pm 2019-10-03 Thursday 7:08 pm 2019-10-07 Thursday 7:08 pm 2019-10-07 Monday 9:47 am 25 hr 32 min 2019-10-08 Tuesday 11:19 am 2019-10-08 Tuesday 11:19 am 2019-10-08 Tuesday 11:19 am 2019-10-08 Tuesday 11:4 am 2019-10-14 Monday 7:44 am 2019-14 Monday 7:44 am 2019-14 Monday 7:44 a
2019-10-03 Thursday 7:08 pm 7:
2019-10-07 Monday 7:08 pm Received email confirmation of submission Received email of MOL account activation. 25 hr 32 min Need to wait 24 hours before accepting software license agreement. Submitting my acceptance of the software license agreement generated an error. Called and confirmed that there is a record of my acceptance. Told that I should expect an email confirmation by Friday. 2019-10-14 Monday 7:44 am Case Number (for licensing for the account).
2019-10-07 Monday 9:47 am 25 hr 32 min 2019-10-08 Tuesday 11:19 am Received email of MOL account activation. Account number Need to wait 24 hours before accepting software license agreement. Submitting my acceptance of the software license agreement generated an error. Called and confirmed that there is a record of my acceptance. Told that I should expect an email confirmation by Friday. 2019-10-14 Monday 7:44 am Case Number (for licensing for the account).
Account number Need to wait 24 hours before accepting software license agreement. Submitting my acceptance of the software license agreement generated an error. Called and confirmed that there is a record of my acceptance. Told that I should expect an email confirmation by Friday. 2019-10-14 Monday 7:44 am Account number Need to wait 24 hours before accepting software license agreement. Submitting my acceptance of the software license agreement generated an error. Called and confirmed that there is a record of my acceptance. Told that I should expect an email confirmation by Friday. Case Number (for licensing for the account).
Need to wait 24 hours before accepting software license agreement. Submitting my acceptance of the software license agreement generated an error. Called and confirmed that there is a record of my acceptance. Told that I should expect an email confirmation by Friday. Case Number (for licensing for the account).
software license agreement. Submitting my acceptance of the software license agreement generated an error. Called and confirmed that there is a record of my acceptance. Told that I should expect an email confirmation by Friday. Case Number (for licensing for the account).
software license agreement. Submitting my acceptance of the software license agreement generated an error. Called and confirmed that there is a record of my acceptance. Told that I should expect an email confirmation by Friday. Case Number (for licensing for the account).
license agreement generated an error. Called and confirmed that there is a record of my acceptance. Told that I should expect an email confirmation by Friday. 2019-10-14 Monday 7:44 am Case Number (for licensing for the account).
and confirmed that there is a record of my acceptance. Told that I should expect an email confirmation by Friday. 2019-10-14 Monday 7:44 am Case Number (for licensing for the account).
of my acceptance. Told that I should expect an email confirmation by Friday. 2019-10-14 Monday 7:44 am Case Number (for licensing for the account).
an email confirmation by Friday. 2019-10-14 Monday 7:44 am Case Number (for licensing for the account).
2019-10-14 Monday 7:44 am Case Number (for licensing for the account).
account).
Need Narrowbanding Mandate Training PRD0001.
learning.motorola-solutions.com
Order number
2019-10-14 Monday 1:56 pm Your account has been updated to reflect
your license agreement. You should be able
to order software now.
2019-10-14 Monday 9:53 pm Cannot search for software.

2019-10-03 Thursday	6:50 pm	Case Number (for getting site access). Received email with questionnaire.
2019-10-03 Thursday	7:08 pm	Sent email with answers to questionnaire
2019-10-03 Thursday	7:08 pm	
2019-10-07 Monday	9:47 am	Received email of MOL account activation. Account number .
		Need to wait 24 hours before accepting software license agreement.
2019-10-08 Tuesday	11:19 am	
		license agreement generated an error. Called and confirmed that there is a record
		of my acceptance. Told that I should expect
-22745 CSS (A)		an email confirmation by Friday.
2019-10-14 Monday	7:44 am	Case Number (for licensing for the
		account).
		Need Narrowbanding Mandate Training PRD0001.
		learning.motorola-solutions.com
		Order number
2019-10-14 Monday	1:56 pm	
		your license agreement. You should be able
2010 10 14 Handay	0.52	to order software now.
2019-10-14 Monday	9:53 pm	Cannot search for software.

2019-10-03 Thursday	6:50 pm	Case Number (for getting site
Lors to os marsaay	0.50 p	access). Received email with questionnaire.
2019-10-03 Thursday	7:08 pm	Sent email with answers to questionnaire
2019-10-03 Thursday	7:08 pm	Received email confirmation of submission
2019-10-07 Monday	9:47 am	Account number .
		Need to wait 24 hours before accepting software license agreement.
2019-10-08 Tuesday	11:19 am	
2019-10-14 Monday	7:44 am	Case Number (for licensing for the account).
		Need Narrowbanding Mandate Training PRD0001. learning.motorola-solutions.com Order number
2019-10-14 Monday	1:56 pm	Your account has been updated to reflect your license agreement. You should be able to order software now.
2019-10-14 Monday	9:53 pm	Cannot search for software.

2019-10-03 Thursday	6:50 pm	Case Number (for getting site access). Received email with questionnaire.
2019-10-03 Thursday	7:08 pm	Sent email with answers to questionnaire
2019-10-03 Thursday	7:08 pm	Received email confirmation of submission
2019-10-07 Monday	9:47 am	Account number .
		Need to wait 24 hours before accepting software license agreement.
2019-10-08 Tuesday	11:19 am	license agreement generated an error. Called and confirmed that there is a record
		of my acceptance. Told that I should expect an email confirmation by Friday.
2019-10-14 Monday	7:44 am	Case Number (for licensing for the account).
		Need Narrowbanding Mandate Training PRD0001. learning.motorola-solutions.com
		Order number
2019-10-14 Monday	1:56 pm	your license agreement. You should be able
		to order software now.
2019-10-14 Monday	9:53 pm	Cannot search for software.

2019-10-15 Tuesday

6:02 am



Originally was told that I will receive an email in 72 hours after completing the Narrowbanding Mandate Training, but then back end was changed to let me order both of these part numbers immediately:

HKVN4362A is the part number of the download-only version of MotoTRBO CPS software (3-year subscription).

HKVN4046A is the part number of the wideband entitlement ID.

2019-10-15 Tuesday

6:16 am Order submitted.

2019-10-16 Wednesday

Installed. Able to read radio, but unable to save a file. Error message is "Error #1837. A file needed for application could not be found or is corrupted. Please re-install the application. If you continue to get this message, please contact Customer Service."

Re-installing and rebooting does not eliminate the message.

2019-10-15 Tuesday

6:02 am

Originally was told that I will receive an email in 72 hours after completing the Narrowbanding Mandate Training, but then back end was changed to let me order both of these part numbers immediately:

HKVN4362A is the part number of the download-only version of MotoTRBO CPS software (3-year subscription).

HKVN4046A is the part number of the wideband entitlement ID.

2019-10-15 Tuesday

6:16 am Order submitted.

2019-10-16 Wednesday

Installed. Able to read radio, but unable to save a file. Error message is "Error #1837. A file needed for application could not be found or is corrupted. Please re-install the application. If you continue to get this message, please contact Customer Service."

Re-installing and rebooting does not eliminate the message.

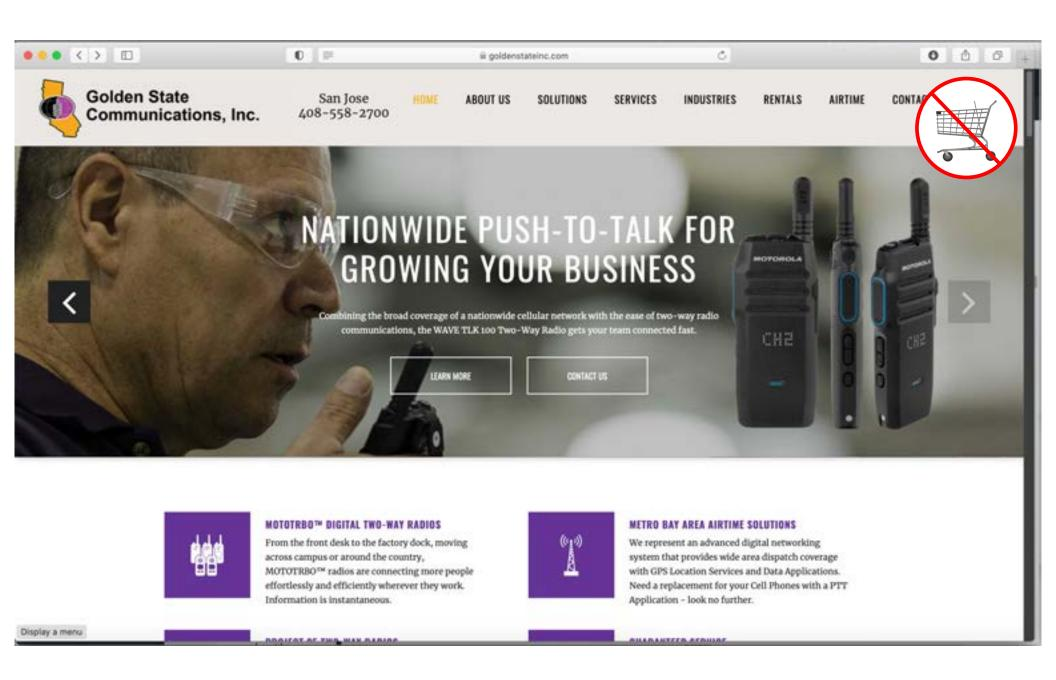


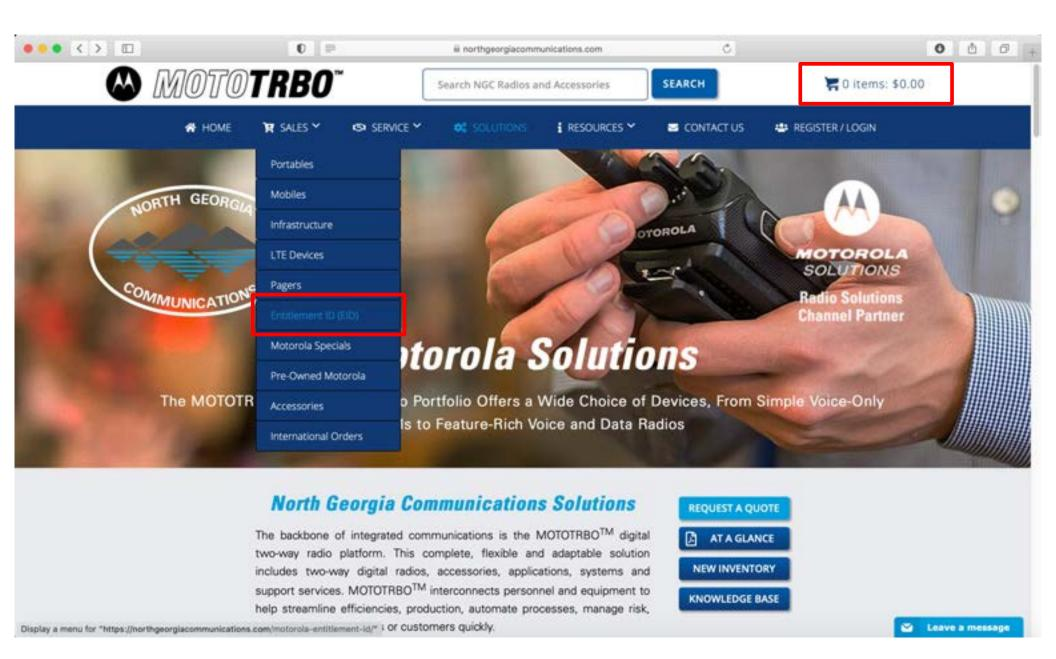


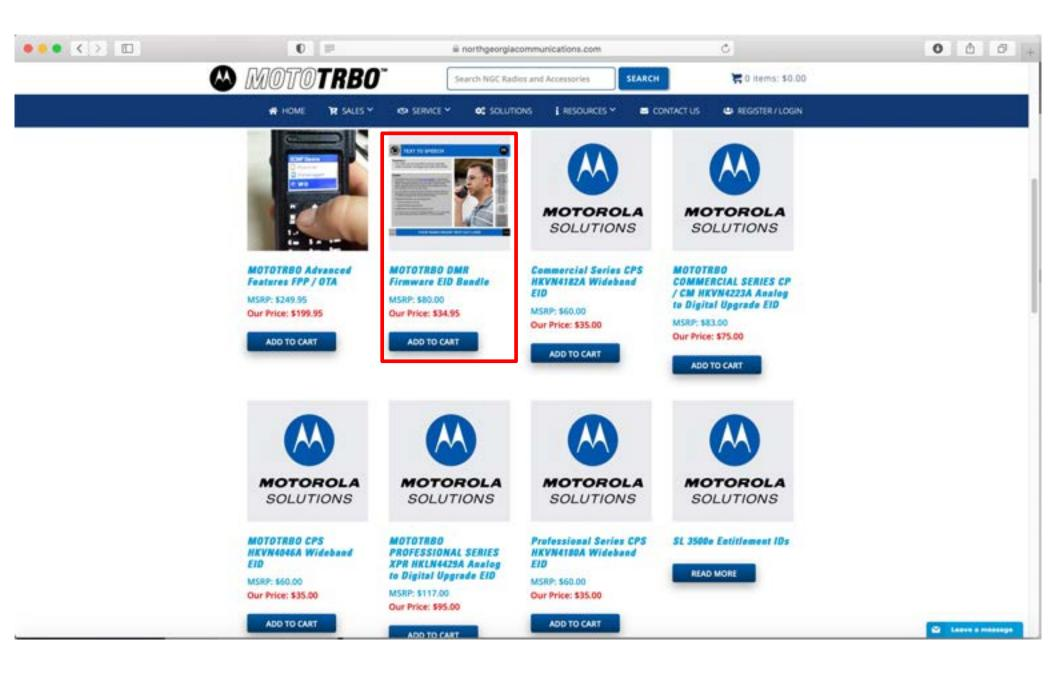
2019-10-17 Thursday		Need to run as Administrator.
2019-10-29 Tuesday	6:29 am	Must buy radio licenses through a dealer.
2019-10-30 Wednesday	10:20 am	Golden State Communications. Decided to use North Georgia Communications. Not seeing firmware in MOL. Software subscription was in MyView, but now has added my software subscription to MOL.

October 3 to October 17: Two weeks to get running software!

2019-10-17 Thursday	9:40 am	Need to run as Administrator.
2019-10-29 Tuesday	6:29 am	Must buy radio licenses through a dealer.
		Golden State Communications.
		Decided to use North Georgia Communications.
2019-10-30 Wednesday	10:20 am	Not seeing firmware in MOL. Software
		subscription was in MyView, but now has
	757	added my software subscription to MOL.







DMR ENTITLEMENT ID BUNDLE

Featured EIDs

HKVN4281 Text to Speech

Your radio can now read text out loud: channels, zones, functions, messages and work order tickets.

HKVN4492 RX Audio Leveling

Your radio adjusts for inconsistent audio levels on the other end.

HKVN4373 Sinc Enhanced Noise Cancellation

Your radio gives you more options to filter out background noise, so you're heard more clearly.

HKVN4493 Mute Mode

Easily mute and unmute your radio as you move between noisy and quiet environments.



TEXT TO SPEECH




Summary:

 Your radio can now read text out loud: channels, zones, functions, messages and work order tickets.

Detail:

- This feature is an add-on to <u>Voice Announcement</u>. It removes the
 dependency on pre-recorded voice announcement files by installing
 speech synthesis software on the radio itself. <u>Channel names</u>,
 zones, programmable button functions, text messages and work
 order tickets are all read out loud to you.
- You can define a custom dictionary to ensure accurate readout of abbreviations and industry specific terminology, and choose from 27 different languages and several different voices.
- Programmable buttons can be configured to:
 - · Turn the feature on and off.
 - · Repeat the last announcement.
- All parameters are configurable using the CPS.
- This feature was introduced in software release 2.4. For each radio, you must purchase a license (HKVN4281) to use the feature.



SL 7500e
XPR 7500e
XPR 7300e
XPR 7580e IS
XPR 5500e
XPR 5300e
XPR 3500e
XPR-3300e
SL35000

SL 7500
XPR 7550 IS
XPR 7500
XPR 7300
XPR-6560 TS
XPR 6500
XPR-6300
XBR-6100
XPR 5500
XPR 5300
XPR-4500
XPR-4300
XPR-3500
XRR-3300
XPR-2500

SE300 CM3000 CM2000 CP2000

Direct Mode
Conventional
IP Site Connect
Capacity Plus
Capacity Max
Connect Plus





RX AUDIO LEVELING




Summary:

Your radio adjusts for inconsistent audio levels on the other end.

Detail:

- MOTOTRBO radios are constantly extending their ability to deliver clear and intelligible audio. Rx Audio Leveling enhances your audio to make sure audio levels are consistent no matter who or what is on the other end.
- If you have mixed fleets of radios you have likely experienced varying audio levels. Rx Audio Leveling adjusts every received transmission to the desired volume level so that the delivered audio is consistent for all transmissions.
- If you have a mixed configuration of radios (e.g. Tx AGC ON for some, Tx AGC OFF for others; some radios with accessories, others without, etc) you have likely experienced varying audio levels. Rx Audio Leveling keeps your audio consistent over a wide range of transmit levels and user-use positions.
- Rx Audio Leveling requires radio license HKVN4492 to operate and delivers significant benefit to the overall audio experience.
- Available in Analog and Digital Mode



SL 7500e
XPR 7500e
XPR 7300e
XPR 7580e IS
XPR 5500e
XPR 5300e
XPR 3500e
XPR 33009
SL3500e

SL 7500
XPR 7550 IS
XPR 7500
XPR 7300
XPR-6560 TS
XPR 6500
XPR 6300
XBR-6100
XPR 5500
XPR 5300
XPR 4500
XPR 4300
XPR 3500
XPR 3300
XRB-9500

SL300 - CM300d - GM200d - GP200d

Direct Mode
Conventional
IP Site Connect
Capacity Plus
Capacity Max
Connect Plus





SINC+ NOISE CANCELLATION



Summary:

 Your radio gives you more options to filter out background noise, so you're heard more clearly.

Detail:

- All MOTOTRBO radios have basic noise cancellation, which provides effective suppression of background noise in a wide range of user environments.
- SINC+ (enhanced Single-input Industrial Noise Cancellation) provides two new configurations: "Enhanced" and "Enhanced Auto".
 - "Enhanced" applies exceptionally effective suppression of background noise for environments that are consistently noisy.
 - "Enhanced Auto" adapts the amount of suppression based on the
 volume of ambient noise detected, and is ideally suited for users who
 move between quiet and loud environments. In a noisy situation, the
 maximum noise suppression is applied. In a quiet situation, only a little
 noise suppression is applied, and maximum speech detail is retained.
- SINC+ is very affordable, although not quite as effective as dedicated dual-microphone noise-cancellation accessories.
- This feature was introduced in software release 2.5. For each radio, you must purchase a license (HKVN4373) to use the feature.



SL 7500e
XPR 7500e
XPR 7300e
XPR 7580e IS
XPR 6500e
XPR 5300e
XPR 3500e
XPR 33009
SL3500e

SL 7500
XPR 7550 IS
XPR 7500
XPR 7300
XPR-6500 TS
XPR 6500
XPR 6300
XBR-6100
XPR 5500
XPR-5300
XPR-4500
XPR 4300
XPR 3500
XPR 3300
XPR-2500

CM3000 CM2000 CP2000

Direct Mode
Conventional
IP Site Connect
Capacity Plus
Capacity Max
Connect Plus





MUTE MODE



Summary:

 Easily mute and unmute your radio as you move between noisy and quiet environments.

Detail:

- This feature allows you to immediately mute your radio without turning down the volume or powering off the radio.
- In some situations, you may enter an environment where you need your radio to be silent immediately. This could range from entering a meeting, walking into a room where total silence is required, to simply having an uninterrupted conversation with another.
- Previously, you would need to lower the volume or turn off your radio entirely.
- With Mute Mode, your radio can enter a silent state, and return to your normal volume setting when appropriate.
- This can be triggered by a programmable button or a "face down" position.
- Face Down muting is only available on radios with accelerometer.
- Radios can be un-muted if there is an emergency or by a set timer that you can program on your radio.
- This feature was introduced in software release 2.7 and requires radio license HKVN4493



SL 7500e
XPR 7500e
XPR 7300e
XPR 7580e IS
XPR-5500e
XPR 5300e
XPR 3500e
XPR 3300e
SL3500e

SL 7500
XPR 7550 IS
XPR 7500
XPR 7300
XPR-65801S
XPR 6500
XPR 6300
XPR-6100
XPR 5500
XPR 5300
XPR-4500
XPR-4300
XPR 3500
XPR 3300
XPR 2500

Direct Mode Conventional IP Site Connect Capacity Plus Capacity Max

Connect Plus

WHAT TO GET?

RADIO FIRMWARE VERSIONS

FOR MOTOTRBO CPS FW ≤ R02.09.01.0001

FOR MOTOTRBO CPS 2.0 FW ≥ R02.10.xxxxxx

2019-10-17 Thursday 2019-10-29 Tuesday		Need to run as Administrator. Must buy radio licenses through a dealer. Golden State Communications. Decided to use North Georgia Communications.
2019-10-30 Wednesday	10:20 am	Not seeing firmware in MOL. Software subscription was in MyView, but now has added my software subscription to MOL.



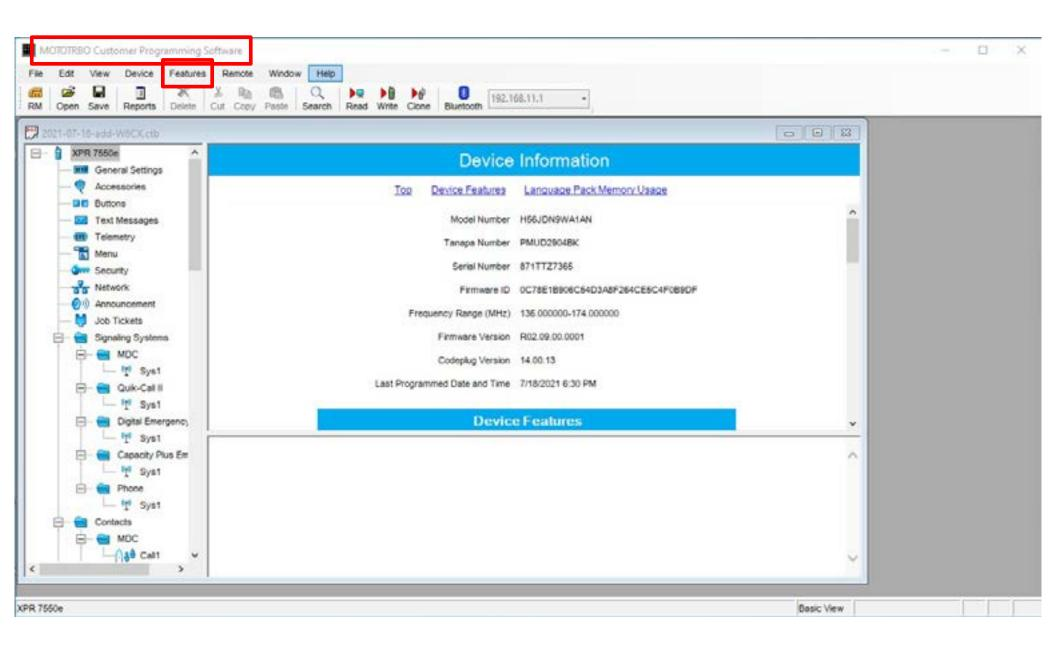
Started October 3. Finished October 30.

27 Days to get a Programmed Radio!

COMMERCIAL HANDHELD

WHY DO THIS? WHAT TO GET? HOW TO USE?

WHAT RESULTS?



INSTALLING THE WIDEBAND ENTITLEMENT ID

In the CPS, go to FEATURES.

Then REGISTER APPLICATION FEATURES

CUT AND PASTE EID.

Then ACTIVATE.

You can then CONFIRM by going to the VIEW APPLICATION FEATURES.

The 20/25 Khz Wide Band entitlement field should read **PURCHASED**.

INSTALLING THE WIDEBAND ENTITLEMENT ID

In the CPS, go to FEATURES.

Then REGISTER APPLICATION FEATURES

CUT AND PASTE EID.

Then **ACTIVATE**.

You can then **CONFIRM** by going to the **VIEW APPLICATION FEATURES**.

The 20/25 Khz Wide Band entitlement field should read **PURCHASED**.

INSTALLING THE WIDEBAND ENTITLEMENT ID

In the CPS, go to FEATURES.

Then REGISTER APPLICATION FEATURES

CUT AND PASTE EID.

Then **ACTIVATE**.

You can then CONFIRM by going to the VIEW APPLICATION FEATURES.

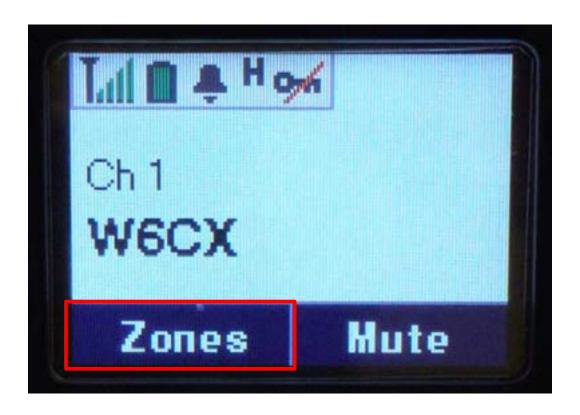
The 20/25 Khz Wide Band entitlement field should read **PURCHASED**.

INSTALLING THE RADIO ENTITLEMENT IDS

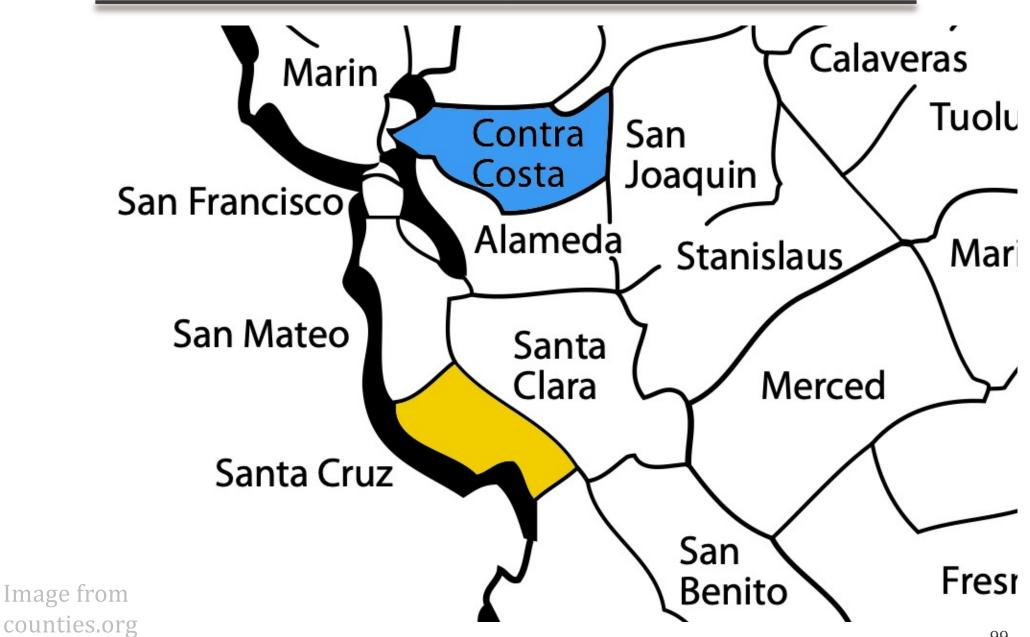
Similar Process: "Features → Device Features" (Repeat for each ID)

PROGRAMMING THE RADIO

- 1. Start MotoTRBO CPS Software
- 2. Create a Zone
- 3. Add an Analog channel
- 4. Fill in RX/TX Frequencies
- 5. Add CTCSS



- Is Just a Group of Channels
- Example #1: Geography Zones
 - -Santa Cruz County
 - Contra Costa County



99

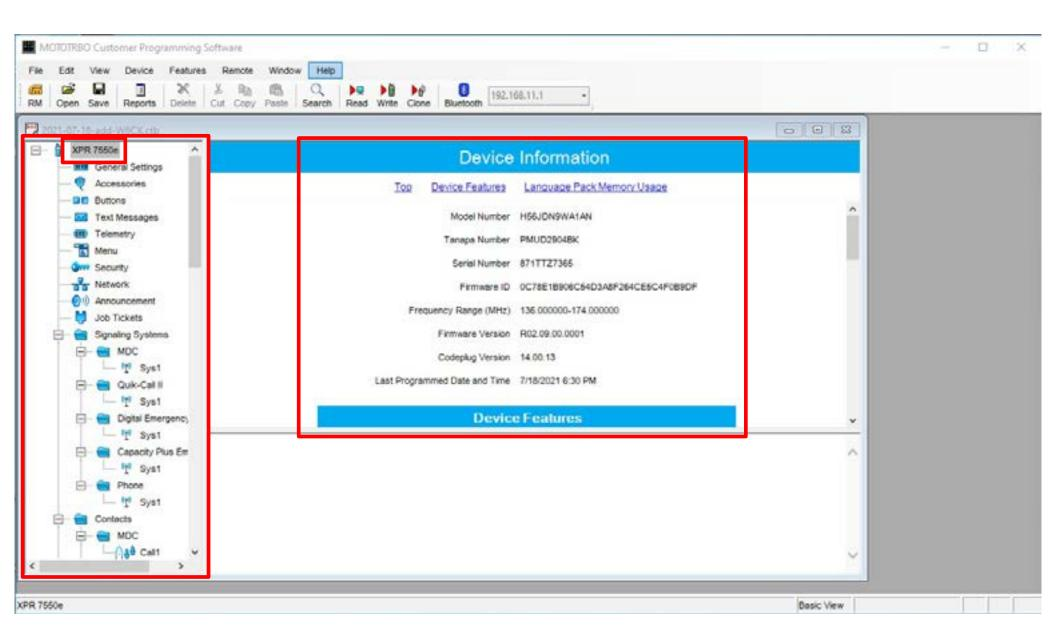
- Is Just a Group of Channels
- Example #1: Geography Zones
 - Santa Cruz County
 - Contra Costa County
- Example #2: Department Zones
 - -Art Department
 - Department of Public Works

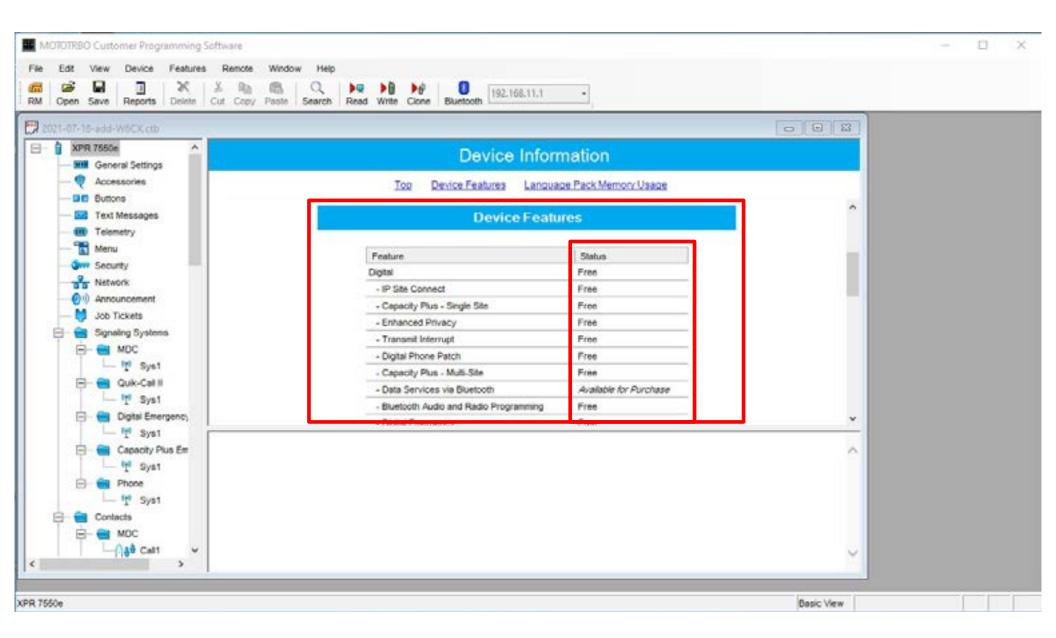
PROGRAMMING THE RADIO

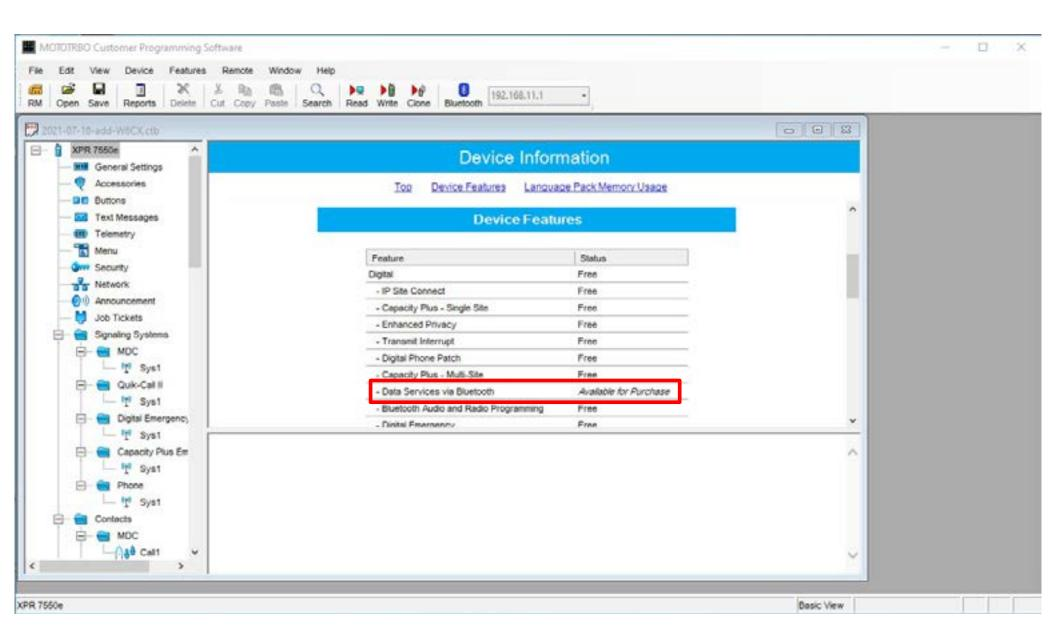
- 1. Start MotoTRBO CPS Software
- 2. Create a Zone
- 3. Add an Analog channel
- 4. Fill in RX/TX Frequencies
- 5. Add CTCSS

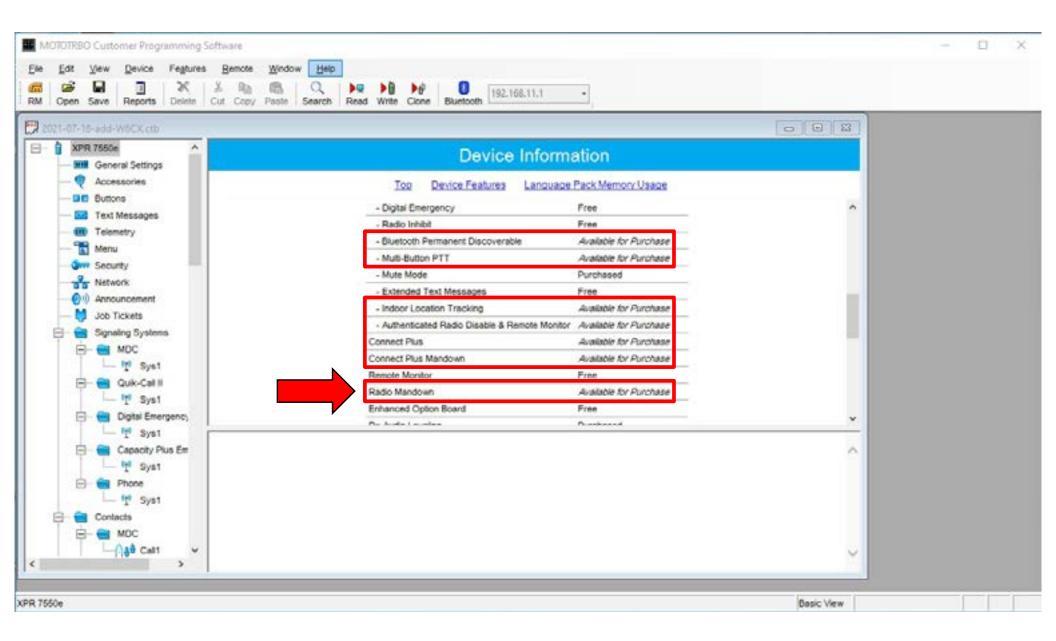
PROGRAMMING THE RADIO

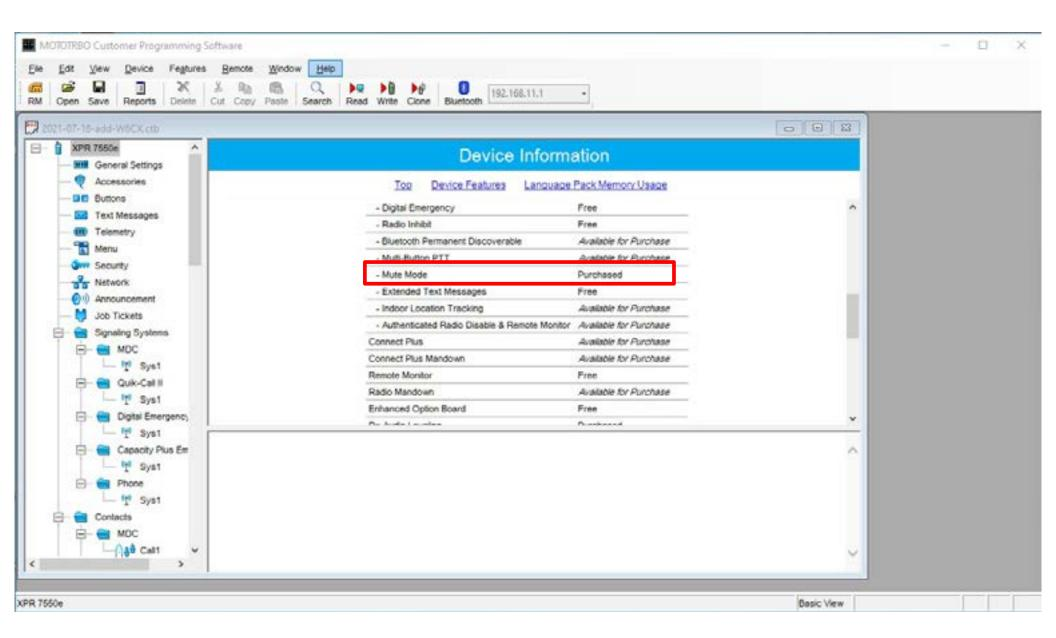
- 6. Save Button ("Codeplug")
- 7. Connect Radio
- 8. Write Button

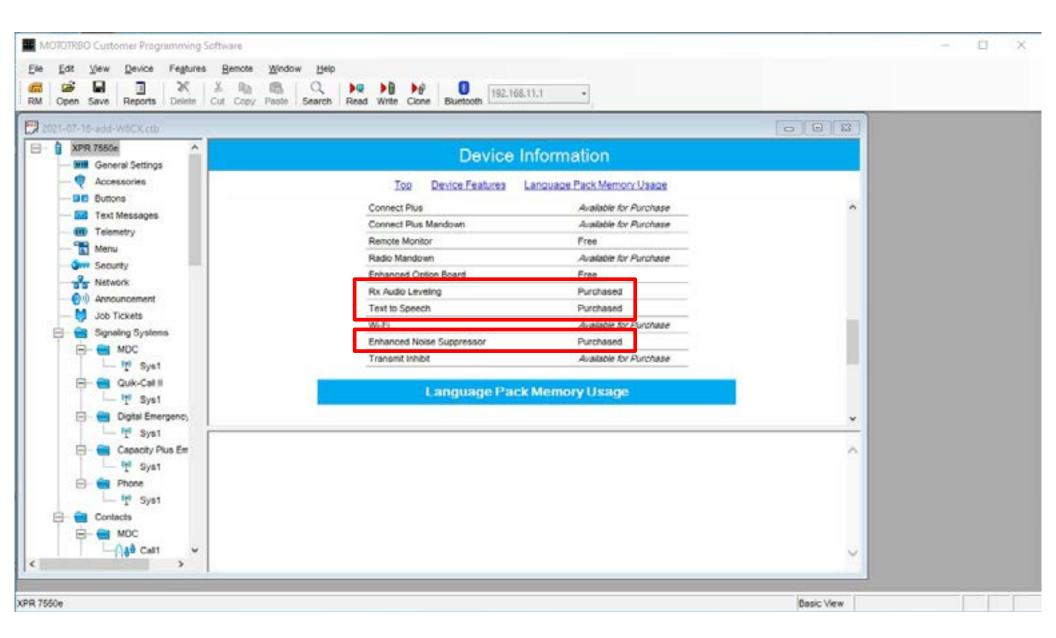


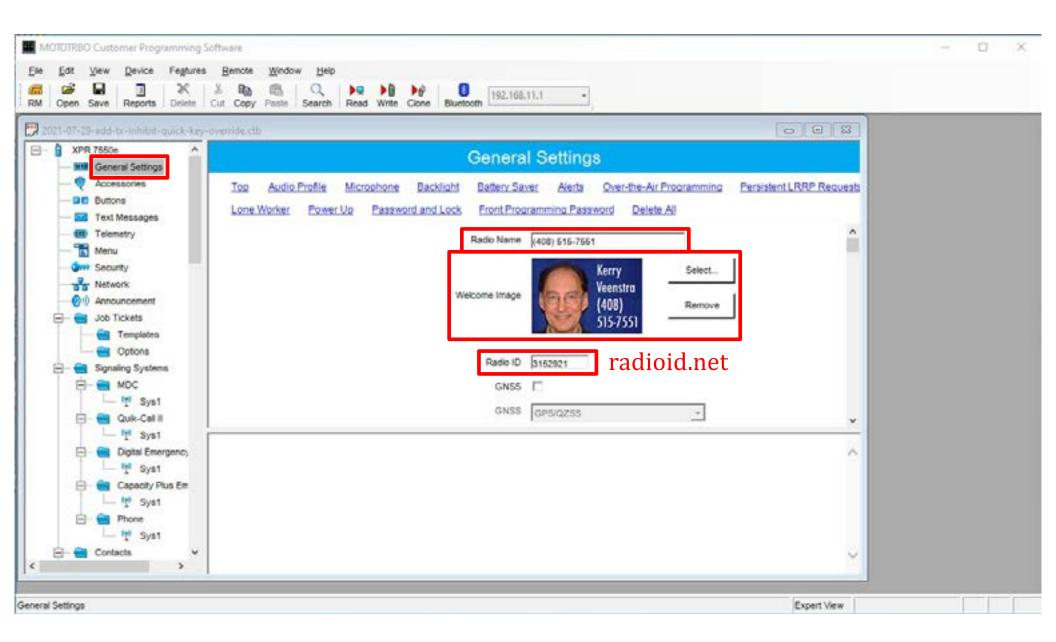


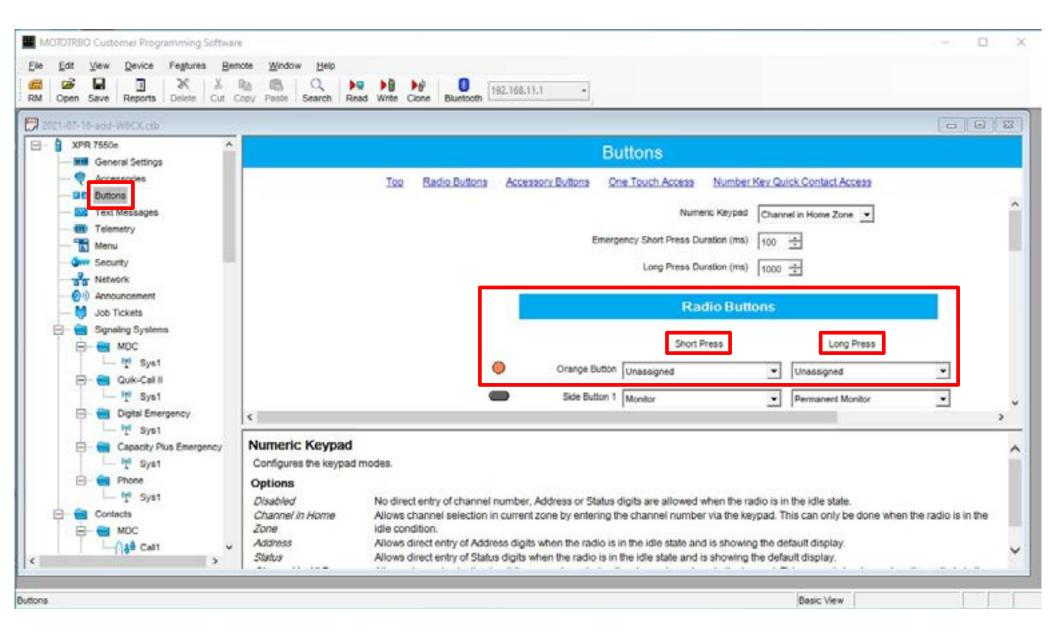


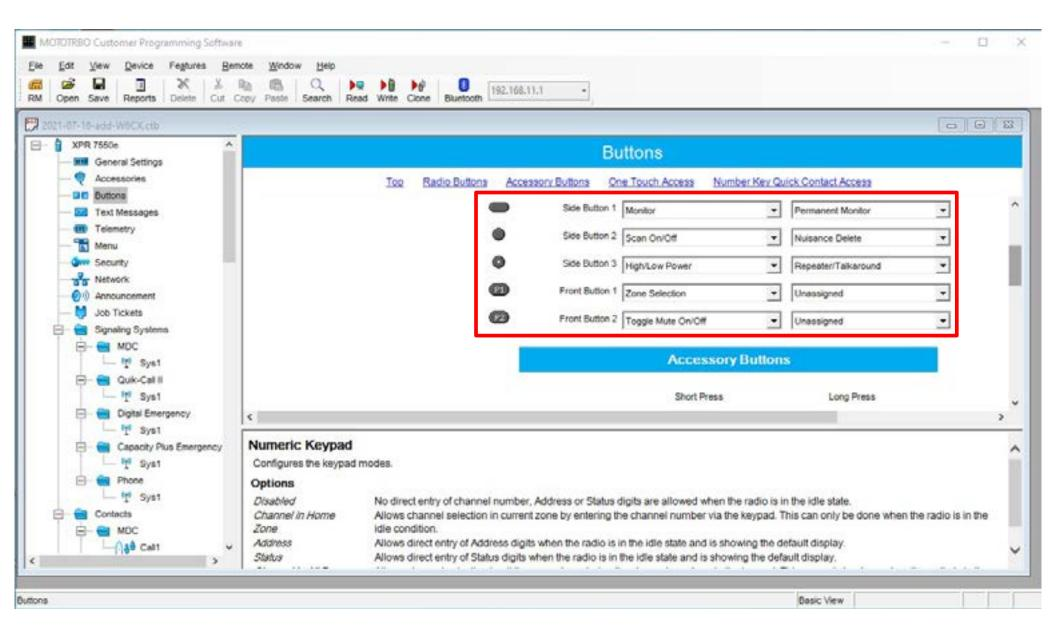


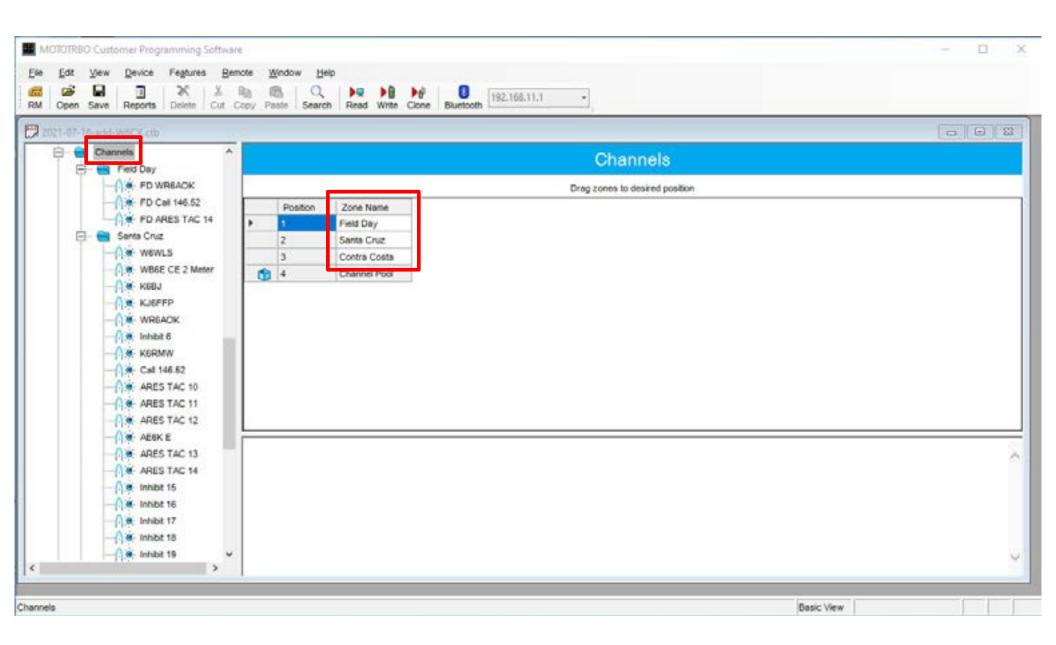


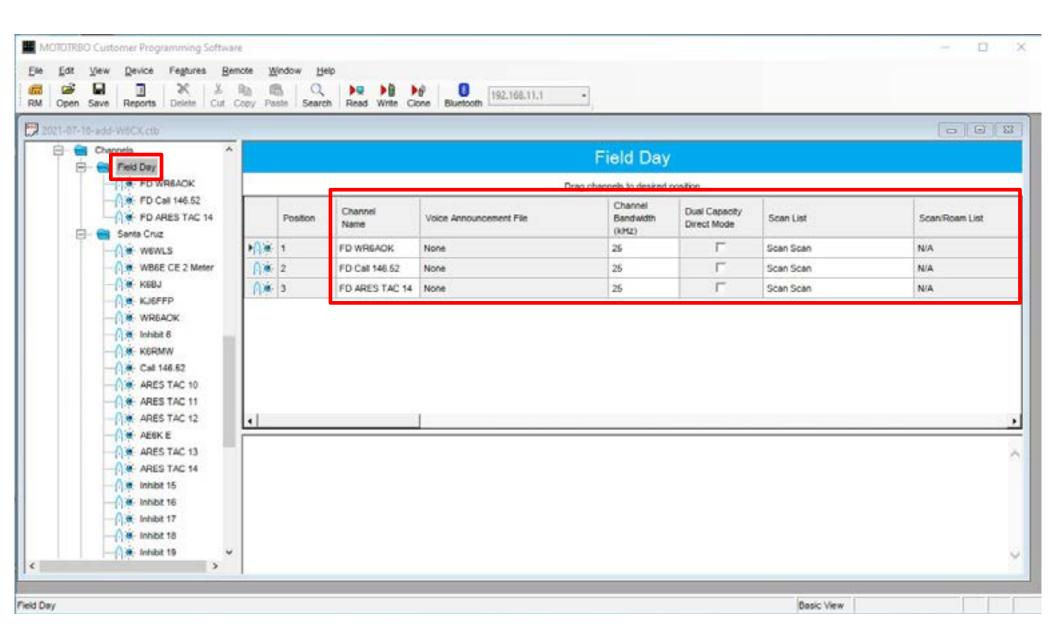


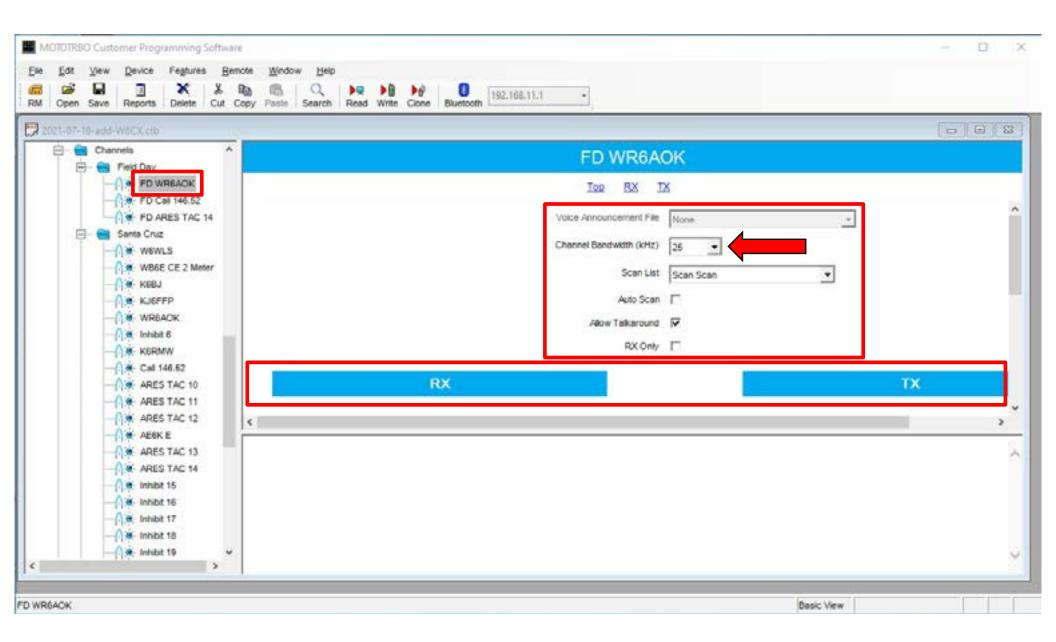


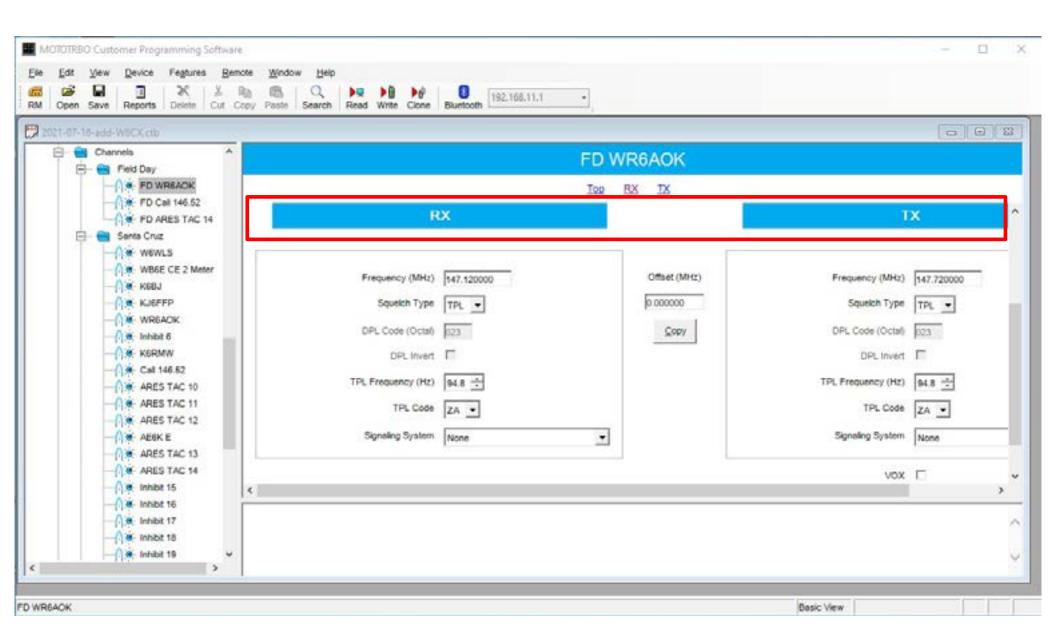


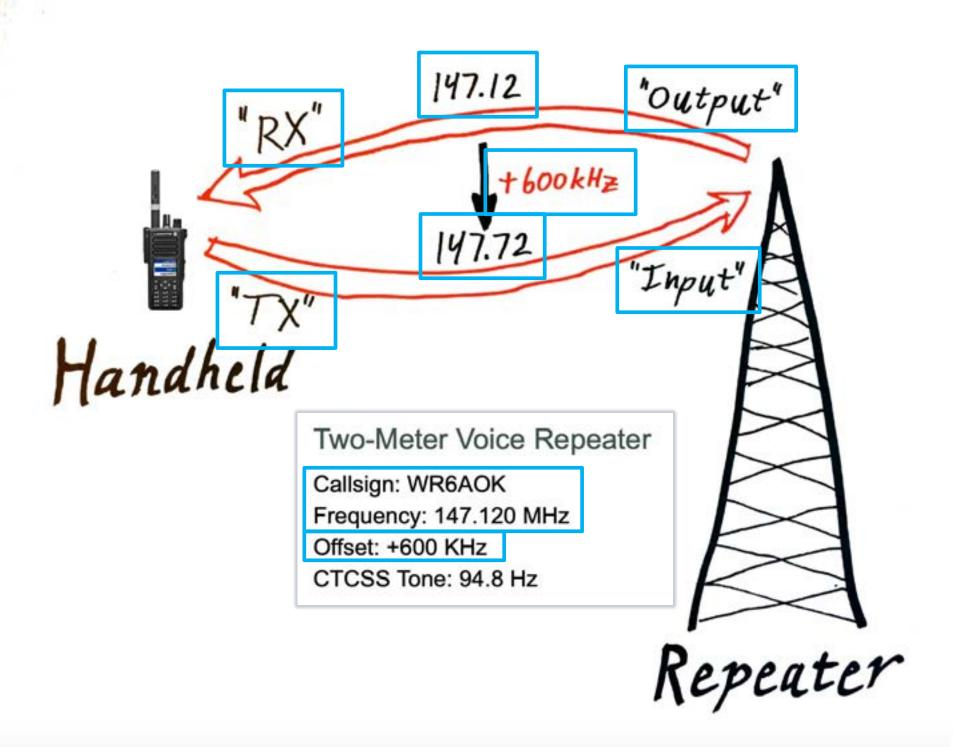


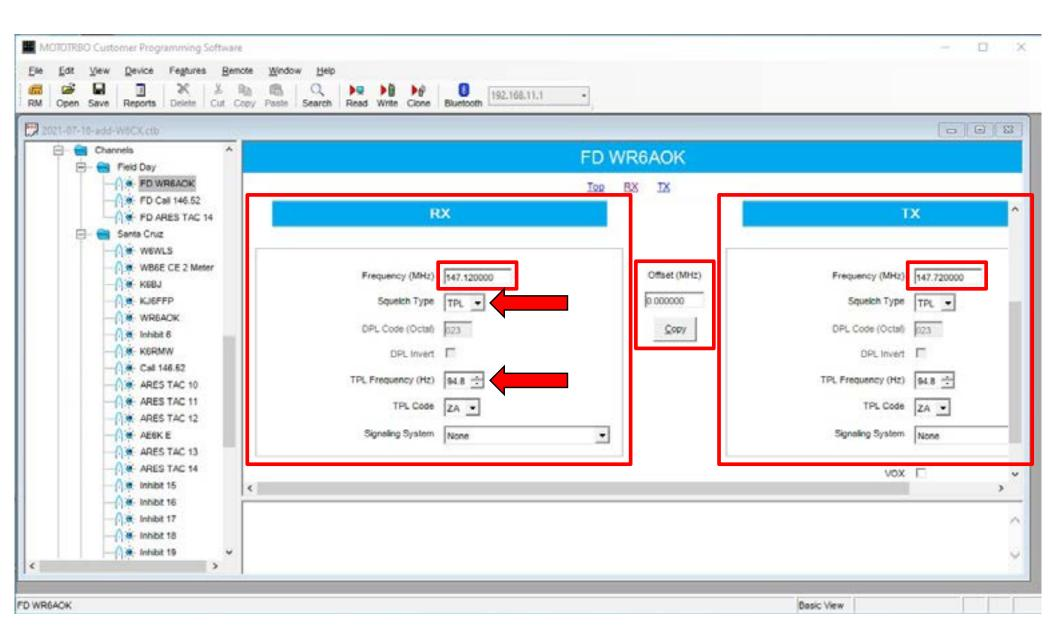


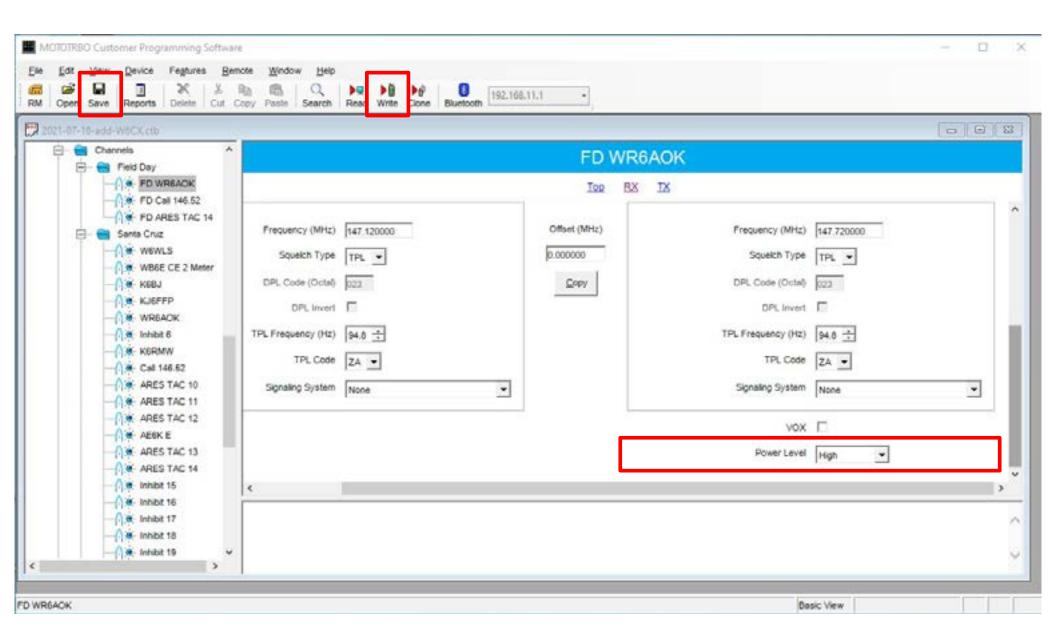












COMMERCIAL HANDHELD

WHY DOTHIS? WHAT TO GET? HOW TO USE?

WHAT RESULTS?

SAN LORENZO VALLEY AMATEUR RADIO CLUB

WR6AOK, 147.120 MHz, Offset +600 KHz, CTCSS Tone 94.8 Hz

Home

Repeaters

Weekly Net

Club Meetings

About Us

Contact Us

Search this website ...

Search

You are here: Home / Weekly Net

Weekly Net

Hams in the area host several weekly and monthly nets. The SLVARC hosts the weekly net that is described below.

Rag Chew

The SLVARC Rag Chew Net meets weekly on Thursday nights at 19:30 on the WR6AOK repeater at 147.120+ MHz (using a PL of 94.8 Hz). All club members are encouraged to take a turn at net control. This suggested script for the Net Control Stations may be used when moderating the net.

(at 19:30 local time)

Good evening, this is *first name*, *callsign* in *location*, and this is the Thursday Night Rag-Chew Net for the San Lorenzo Valley.

This net is open to members and visitors, and the purpose of the net is just to exchange general comments and information.

Any stations wishing to check-in, please identify now.

(Write down callsigns and names/locations, if provided.)

(Acknowledge check-ins...)

I hear 1st, 2nd, ...

1st, your comments, please.





Home

About us

Repeater Systems

Activities

Public Service

Calendar

Contact Us

Auction

Join/Renew/Update

Home

About us

Club Announcements Committees Communicating With You

Contact Us

- History of the Club Join/Renew/Update Officers & Chairs
- Official Documents
 Store

Activities

Auction

- Club Meetings
- Digital Systems DX & Contests
- Education and Training
- Emergency Communications Field Day Holiday Banquet License Testing Nets on MDARC Systems Nets on Other



Mount Diablo Amateur Radio Club

The Mount Diablo Amateur Radio Club (MDARC) was founded in 1947. Today it has a membership of over 300 dedicated hams and is one of the largest amateur radio clubs in California. MDARC's purpose is to encourage innovation in amateur radio, provide public service and educational opportunities, foster goodwill within our community, and have fun in the process.

COVID-19 Final Note:

06/17/2021

The much-anticipated June 15th announcement is now behind us, but what does it mean for MDARC and you? I believe this quote from the Contra Costa Health Services website helps us look into the future:

"As of June 15, 2021, the state has moved Beyond the Blueprint for a Safer Economy and eliminated the color-coded tier system for counties. This means there are far fewer restrictions on business and social activity, although things still aren't exactly like they were before the pandemic. There are no longer capacity limits on businesses, although masking will still be required in many situations and settings."

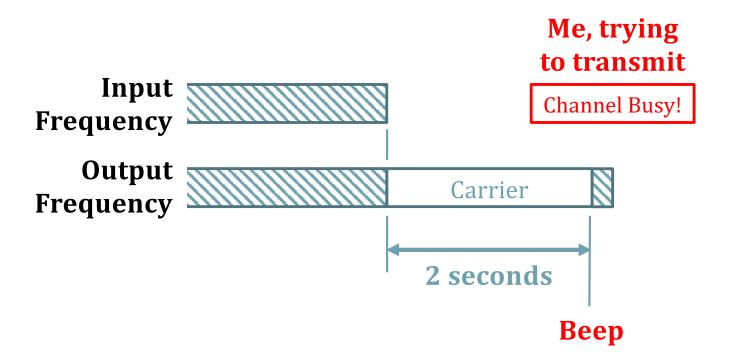
CHECKING INTO W6CX



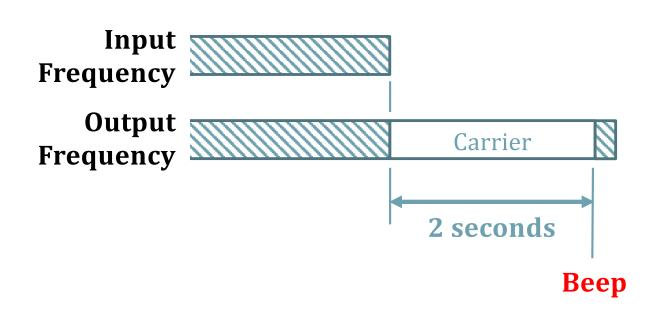
CHANNEL BUSY!?



2M + 220 MHZ + 440 MHZ + ECHOLINK + IRLP



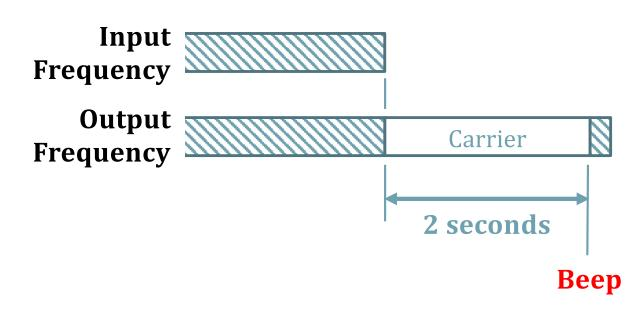
2M + 220 MHZ + 440 MHZ + ECHOLINK + IRLP



Me, trying to transmit

Channel Busy!

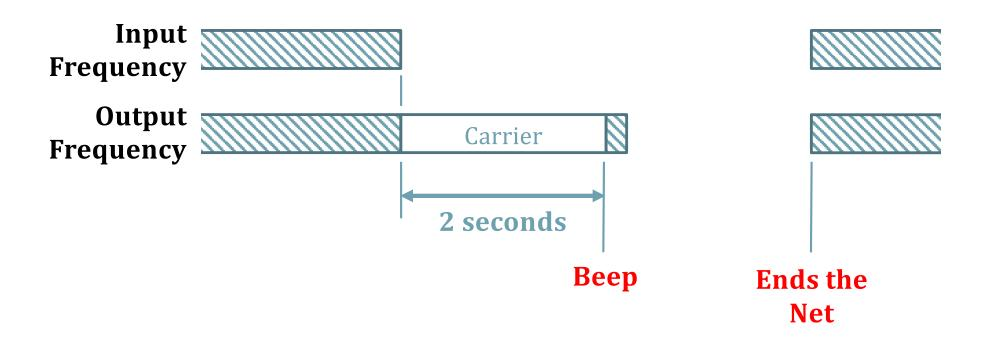
2M + 220 MHZ + 440 MHZ + ECHOLINK + IRLP



Me, trying to transmit

Channel Busy!

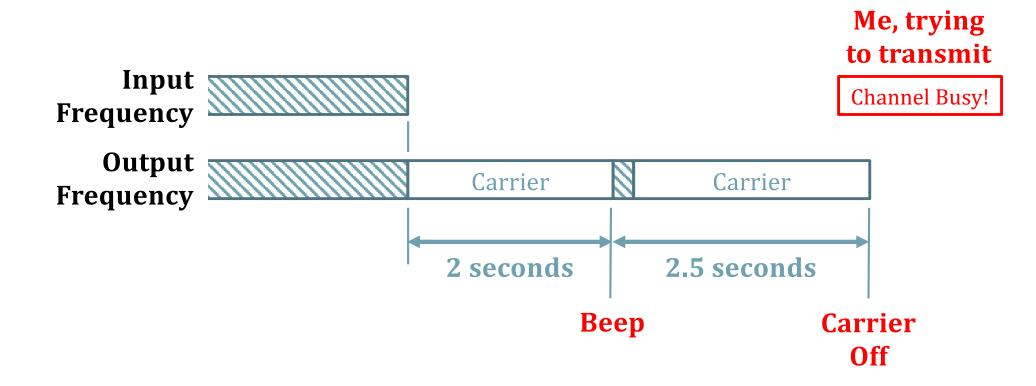
2M + 220 MHZ + 440 MHZ + ECHOLINK + IRLP



MONITORING THE CARRIER



2M + 220 MHZ + 440 MHZ + ECHOLINK + IRLP



2.4.1.11

TX Inhibit Quick Key Override

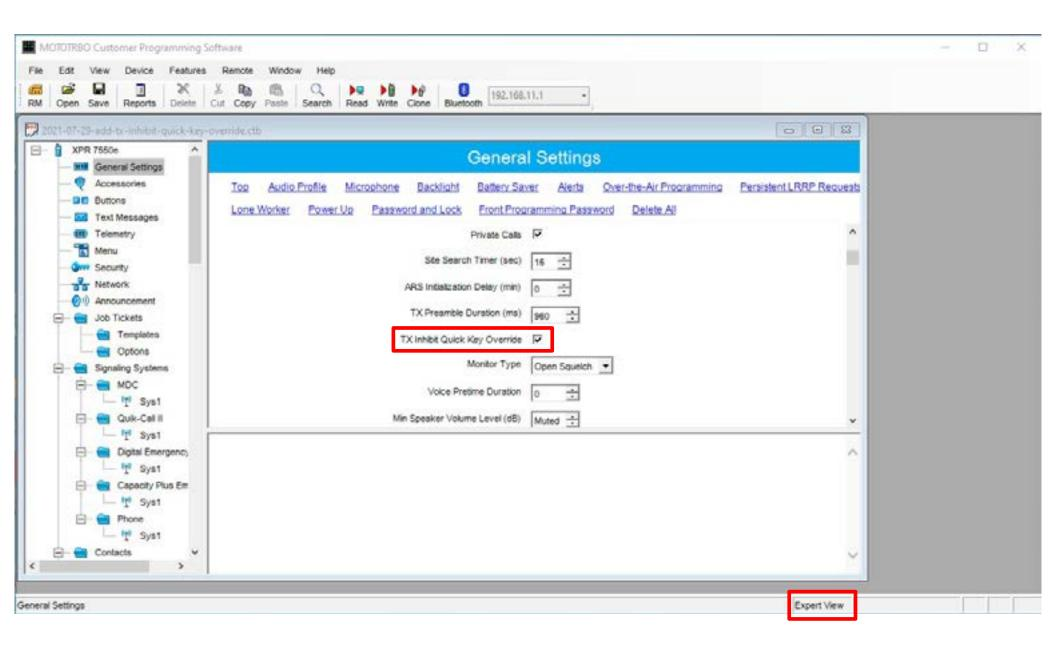
This feature allows transmission to be sent on a busy channel.

If **TX Inhibit Quick Key Override** is enabled, double press the **PTT** button within 1 second to send transmission on a busy channel.



NOTICE:

This feature is supported in Analog mode only.



AWESOME or IRKSOME?

AWESOME!

- Absolutely unmatched audio quality
- Squelch is magíc
- Yes, legal to use on ham bands
- Supports analog
- Supports DMR

IRKSOME!

- VHF or UHF
- No keypad programming

KEYPAD SOLUTION?

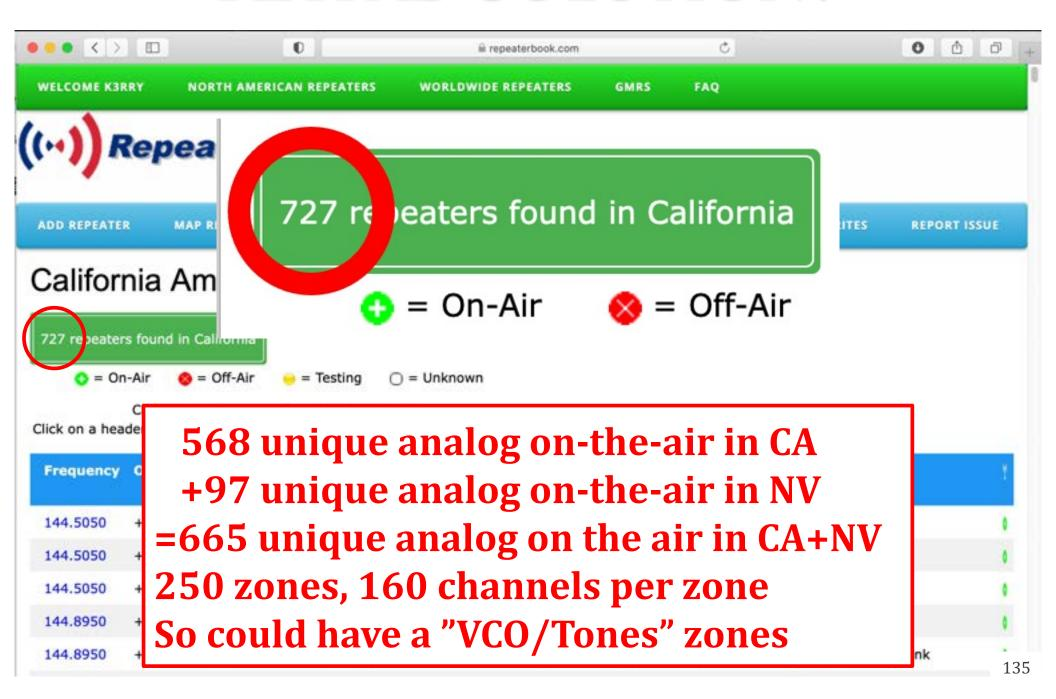




Photo by radioparts.com

IRKSOME!

- VHF or UHF
- No keypad programming
 - Travel with cable and laptop
- Programming software is not free
- Must pay to enable radio features
- Cannot use an external antenna





IRKSOME!

- VHF or UHF
- No keypad programming
 - Travel with cable and laptop
- Programming software is not free
- Must pay to enable radio features
- Cannot use an external antenna
- Expensive

Would I Do This Again?

YES! THE AUDIO QUALITY IS UNPARALLELED

(AVOID THE SPEAKER/MIC)



RECOMMENDATIONS

- 1. If you are willing to pay for the greatest *analog* audio quality, then consider getting a commercial handheld.
- 2. I've used the UHF version of this radio for commercial DMR, and it's great, but I haven't tried *ham* DMR.

Experiences with Using a COMMERCIAL HANDHELD AMATEUR RADIO

QUESTIONS?

